

## Technical plans and opportunities at ILD

### Mary-Cruz Fouz - CIEMAT

(with contributions from the technical coordinators of the different ILD areas)



Implementation of the ILD strategy 2022

Preparation towards new Detector R&D Collaborations







#### Implementation of the ILD strategy 2022

3. ILD at a Higgs/EW/Top factory: a roadmap

ILD has been developed for the ILC, and has been tuned to the particular beam conditions at the ILC. FCC-ee has very different beam parameters, which will impact the way the experiment is operated. ILD is ready to engage with these studies, and to make the case for an ILD-like detector at FCC-ee in particular. Whether or not this will eventually lead to a proposal to FCC-ee for a concrete detector concept should be decided after a period of study and based on the findings of the study. Such a concrete proposal would imply a more formal collaboration than those ILD has previously had with CLIC and CEPC. Depending on circumstances, it may become of interest to initiate similar collaborations with other collider projects.

There are some important differences between the FCC-ee and ILC that imposes us new challenges to address for designing a FCC-ee ILD-like detector



### Two open fronts....

#### Implementation of the ILD strategy 2022

#### **Preparation towards new Detector R&D Collaborations**



#### ECFA European Committee for Future Accelerators

#### **Detector R&D Roadmap implementation**

https://indico.cern.ch/event/1197445/contributions/5034860/attachments/25 17863/4329123/spc-e-1190-c-e-3679-Implementation Detector Roadmap.pdf

- It is proposed that the long-term R&D efforts be organised into newly established Detector R&D (DRD) collaborations (equivalent to the RD collaborations stablished in the 90's for LHC detector technologies)
- That collaborations will be established to address each of the six detector technology areas identified in the Roadmap
   We are

DRD collaborations should start work in January 2024, with a ramp-ILC meeting @ LCUP202 resources through 2024/2025, reaching a steady state by 2026z

	Sugg	ested Implementation Timeline
r	inrough	2023, mechanisms will need to be agreed with funding agencies in parallel to the process below for country DRD collaboration funding requests for Strategic R&D and for developing the associated MoUs.
	Q4 2022	Outline structure and review mechanisms
		Detector R&D Roadmap Task Forces organise community meetings to establish the scope and scale of community wishing to participate in the corresponding new DRD activity. (Where the broad R&D topic area has one or more DRDTs already covered by existing CERN RDs or other international collaborations these need to be fully involved from the very beginning and may be best placed to help bring the community together around the proposed programmes.)
	Q1 2023	DRDC mandate formally defined and agreed with CERN management; Core DRDC membership appointed; and EDP mandate plus membership updated to reflect additional roles.
$\left( \right)$	Q1-Q2 2023	Develop the new DRD proposals based of the detector roadmap and community interest in participation, including light-weight organisational structures and resource-loaded work plan for R&D programme start in 2024 and ramp up to a steady state in 2026.
	Q3 2023	Review of proposals by DRDC leading to recommendations for formal establishment of the DRD collaborations.
	Q4 2023	DRD Collaborations receive formal approval from CERN Research Board.
	Q1 2024	New structures operational for ongoing review of DRDs and R&D programmes underway.
	Through	2024, collection of MoU signatures
E	CFA	New structures operational for ongoing review of DRDs and R&D programmes underway.         2024, collection of MoU signatures         Plenary ECFA meeting, CERN, 17th November 21/32         From K. Jakobs         Beaux LECEV weeker CERN, 17th November 21/32



### Two open fronts....

https://cpad-dpf.org/

#### Preparation towards new Detector R&D Collaborations



#### **US R&D Collaborations**

#### https://cpad-dpf.org/?page id=1549

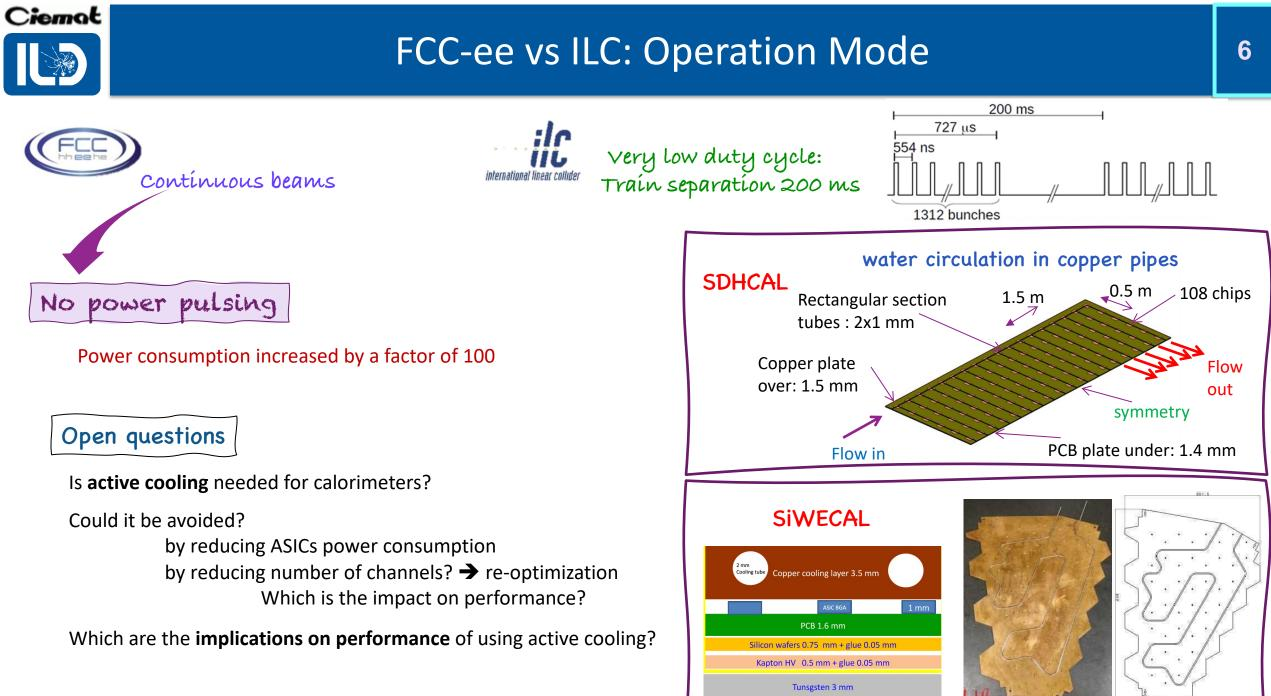
In a culmination of a decade of discussions within the US Detector Instrumentation community facilitated by CPAD, it has been decided at the last CPAD annual workshop to create a network of US Detector R&D Collaborations.

These Collaborations will be created covering major technology areas in line with the 2019 BRN. The goal is to bring together the community in a more persistent way than the annual CPAD workshops alone, to coordinate R&D efforts and to forge collaboration.

To this end, we have created the following mailing lists. Please sign up to your area of interest. Once we have the mailing lists filled, we will send around surveys to each to gauge everyone's specific interests with the goal to organize dedicated workshops and create work packages ILC meeting @ elong the PRDs that were identified in the BRN. M.C Fouz

CPAD, the Coordinating Panel for Advanced Detectors, seeks to promote, coordinate and assist in the research and development of instrumentation and detectors for high energy physics experiments.

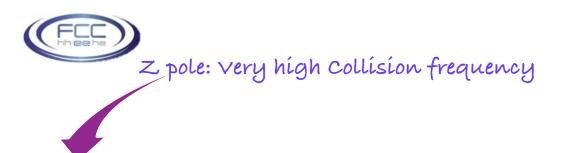
> RDC1 – Noble Element Detectors RDC2 – Photodetectors RDC3 – Solid State Tracking RDC4 – Readout and ASICs RDC5 – Trigger and DAQ RDC6 – Gaseous Detectors RDC7 – Low-Background Detectors RDC8 – Quantum and Superconducting Sensors RDC9 – Calorimetry RDC10 – Detector Mechanics RDC11 – Fast Timing



ILC meeting @ LCWS2023 - SLAC

M.C Fouz





Luminosity/IP ( $10^{34}$  cm<sup>-2</sup>s<sup>-1</sup>)

	Z (91GeV)	H (240-250 GeV)
ILC	0.2	1.4 (2.7)
FCCee	~200	8.5

100 kHz collisions + 100 kHz background

#### Open questions

Which are the implications for DAQ? Could some kind of trigger be needed?

Rate capability problems for SDHCAL GRPC

→ Developments on low resistivity materials for increasing rate capability, move to multigap GRPC

(shouldn't be an issue, work ongoing)

Which are the **implications for the TPC**?

The same detector must run at very different rates, and Z-pole cannot compromise the running at Higgs mode.

How to optimize the detector for both cases, is it possible?

(This is a question for any FCC-ee detector not specific for ILD)

FCCee	Z(91GeV)	W(160 GeV)	H (240 GeV)
Hz	92000	8.4	1



### FCC-ee vs ILC: Implications for TPC

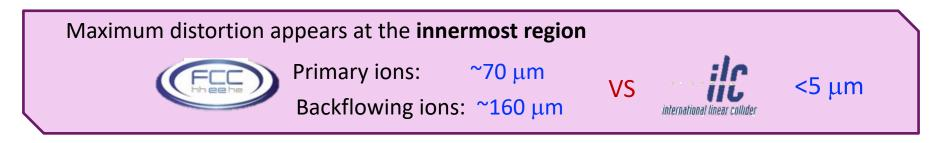
#### Field distortion by ions caused by

- a large amount of the primary ions from ionization of the tracks from both Z-pole events and the machine background
- the backflowing ions generated in amplification.

(gating device does not work with continuous beam)

#### Estimation of TPC distortion at Z-pole run

Toy MC for Z-pole run by K. Fujii and D. Jeans Z-pole 50 Hz  $\rightarrow$  22k events in the 0.44 s time frame.



- > It is now needed to adapt the simulation results obtained so far to the ILD and evaluate the impact on the physics events.
- > In addition, correction of the track distortion using well known tracks (such as  $Z \rightarrow \mu \mu$ ) is another subject to be considered.
- We may learn experience in ALICE experiment (50kHz, Pb-Pb collision) where the TPC is used for tracking. (Evaluation of the track distortion and it's correction method)

8



### FCC-ee vs ILC: Implications for TPC (II)

#### Suppress the IBF without gating

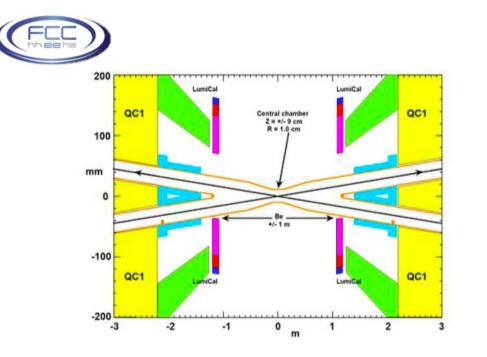
- It is **absolutely difficult to use an active gating** system for the circular machine.
- We should consider to modify the design and configuration of the MPGD readout system to suppress the backflowing ions.
  - It has been reported recently that a combined Micromegas with GEM readout module can suppress ion backflow<sup>\*</sup>.
  - Graphene membrane might be useful\*\*.
- It might be possible to suppress the ion backflow by **optimizing field conditions** although the collection efficiency of primary ions can be also affected.

\* https://indico.desy.de/event/33640/contributions/128390/attachments/77557/100324/ECFA\_LCTPC\_IHEP\_Huirong\_20220930.pdf
\*\* Nuclear Inst. And Methods in Physics Research, A824 (2016) 571.
Nuclear Inst. and Methods in Physics Research, A 1031 (2022) 166521.

https://indico.cern.ch/event/1219224/contributions/5130761/attachments/2567723/4427337/MPGD\_Conference\_2022\_CERN.pptx

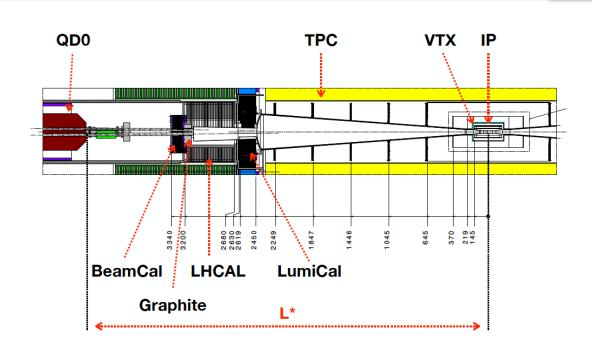


### FCC-ee vs ILC: Machine Detector Interface



Crossing angle 30mrad L\* 2m: Final Quadrupole inside the detector Solenoid magnetic field restricted to 2T maximum Lumical at ~1m from IP

Tracker acceptance:  $\cos\theta \sim 0.984$ Inner beam pipe radius 10mm



Crossing angle 14 mrad L\* 4.1 m: Final Quadrupole outside the detector Solenoid magnetic field 3.5 - 4 TLumical at ~2.5m from IP Inner beam pipe radius 16 mm Conical  $\rightarrow$  Tracker acceptance:  $\cos\theta \sim 0.996$ 



#### FCCee vs ILC has a very different MDI

The biggest impact on the ILD design for the FCCee

Things to be addressed

Vertex geometry should be revisited
 ILD Forward region needs to be redefined to cope with FCCee design

 Not only for the Lumi calorimeter

 Backgrounds effects in the detectors and physics process to be studied

 Effects on reconstruction
 Could affect the design parameters/sensor types for the vertex?
 Extra shielding at luminometers?

 Impact of smaller solenoid Bfield (~half respect to ILC)

 On the TPC reconstruction
 On the physics performance, in particular on detector capabilities for flavor physics (b/c tagging, particle ID)

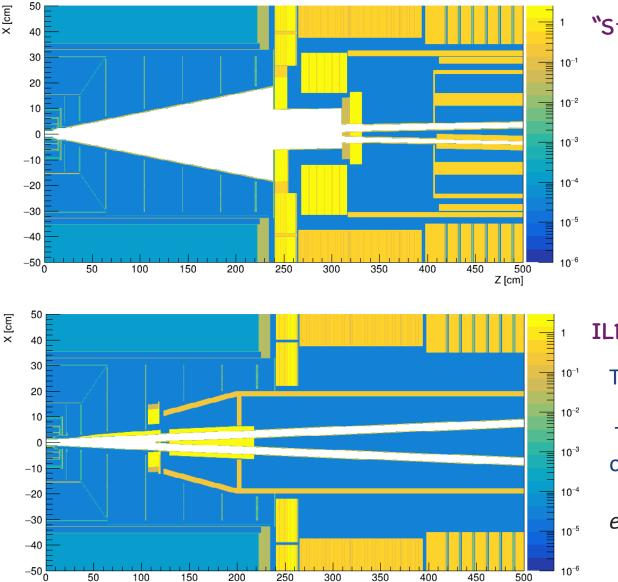
Monte Carlo Simulations are needed to evaluate backgrounds, B field effects... To proceed after with detector optimization



### FCC-ee vs ILC: ILD Model Simulation

M.C Fouz

Z [cm]



"Standard" ILD

ILD for FCC "work in progress model". (by Daniel Jeans)

The **beampipe/lumical etc** are taken from the **FCCee model**.

The **forward disks** are brought in as much as possible, leaving only a very small gap to the machine elements. *Probably very unrealistic from a mechanical point of view but enough at this moment for the intended purposes* 

12

# Ciemot

### Timing studies - Calorimeters (ILC & FCCee)

#### Precise timing will play an important role

Improve PID Beam-induced background rejection Pile-up rejection

#### But also, if used in the calorimeters

Improve calorimeter/tracker matching and separation for closer showers

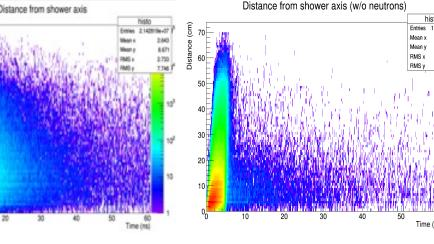
→ reducing the confusion term on PFA

• Improve the calorimeter energy resolution

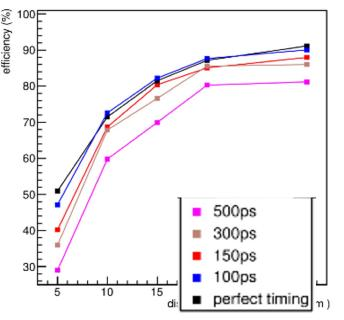
#### Some MC Simulation studies with SDHCAL adding Time

Including time information in the simulation to separate hadronic showers (10 GeV neutral particle from 30 GeV charged particle) using techniques similar to ARBOR's ones.

Some work already ongoing by the SDHCAL group in the AIDAInnova framework



#### efficiency for neutral particle



ILC meeting @ LCWS2023 - SLAC CAVEAT: Adding timing to electronics will increase power consumption

6 4 5 4



### SDHCAL Multigap GRPC Chamber + Electronic tests 1x1m2 chamber











Readout by: PETIROC+ external TDC Same cards as the ones developed for upgraded CMS RPC 2 PETIROC2 + FPGA Cyclone V + ethernet

Multi-gap: two times 4-gap PCB inserted between the two

1cm Strip width



At the moment 64 strips in total can be read out but can be extended on future if needed.

some tests to be done in incoming weeks



### Don't forget also...

A central challenge for a detector like ILD, optimized for precision physics, is the delivery of an excellent and stable **calibration and alignment** environment.

These considerations need to be included from early on in the design.

The different **running conditions and beam conditions might impact** the way the detector is to be calibrated and aligned, and need to be studied.



### FAST VIEW OF OTHER WORKS ONGOING INCLUDING SOME PROPOSALS FOR DRD



### **Tracking Detectors**

Work ongoing for studying operability of a TPC in the FCC/CEPC TeraZ environment

**DRD1** (gaseous detectors) proposal draft written. Contains a TPC Work package

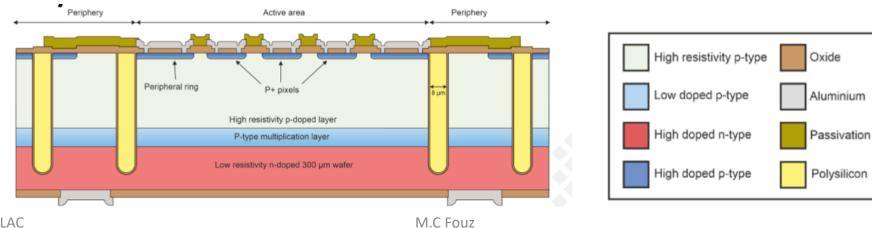
#### CMOS R&D

Proposal (**DRD3**) of CMOS 65 nm technoogy R&D targetting a vertex detector chip demonstrator by several groups (including IPHC, CERN, DESY, APC-Paris, Zurich)

New partners are welcome

#### ILGAD sensors R&D

New production of thin iLGAD ongoing @IMB-CN;



Basic layout for thin single-sided ILGADs

ILC meeting @ LCWS2023 - SLAC

17

#### Ciemat

### Highly Granular Scintillator-strip Electromagnetic Calorimeter <sup>18</sup>

#### DRD 6

#### Institutes

• China: USTC, IHEP, JSTU, Japan: UTokyo, Shinshu


#### •R&D items


- Engineering work for large scale production
- Improved timing performance
- Scintillator material performance (light yield, time constant, quantum dot,...)
- Strip performance (reflector, double SiPM readout,...)
- Active cooling system
- Electronics
  - Low-power and high-performance readout ASIC
  - Full length slab
- Trigger-DAQ system

#### Deliverable


 Build an improved technological prototype where the items developed in this program are integrated and demonstrate the performance in test beam experiments.

#### Technological prototype





Strip wrapping and assembly on EBU was done by hand (Shanghai Institute of Ceramic)



M.C Fouz




### SiW-ECAL Technological prototype – Recent tests

#### Nov. 2021 + March 2022 : electrons of 1–6 GeV (4<sup>th</sup> attemp...)

- 15 layers of 1024 cells + Compact "ILD-like" DAQ
  - 5 types de VFE boards (FEV10, 11, 12, 13, COB)  $\otimes$  3 Wafer thicknesses (320, 500, 650  $\mu$ m)
  - 2 Tungsten absorbers configurations.

#### 8-22 June 2022

"Full" SiW-ECAL + AHCAL



#### SiW-ECAL

- 15 layers 18×18 cm<sup>2</sup>
- 0.5×0.5 cm<sup>2</sup> Si cells
- 2.8+5.6 mm W (24 X0)

#### AHCAL :

- 38 layers 72×72 cm<sup>2</sup>
- 3×3 cells scintillator + SiPM
- **1.7 cm Stainless Steel (~4λ)**





#### Some defects showed up, are being corrected

- Peripheral sensor delamination
   → gluing review @ IFIC
- HV and stability → FEV2.1 at LLR and IJClab in prod.



#### → Improved prototype in 2024

#### Plans to review the ILD SiW-ECAL parameters esp. for FCC-ee in 2023 and 2024

Power & Performances + Electronics

M.C Fouz



### SiW-ECAL and DRD6

20

### SiW-ECAL Prototyping

- **2023**: Build a prototype with uniform layers

(FEV2.1 + 500 µm Sensors)

All material avail.

- 2024: Test in beam (standalone, w AHCAL)

Prepare setup with 2 towers

- 7–12 layers, same ASUs + 40 Wafers (*if funding*)
- → Dark γ, QED exp: LUXE@XFEL, EBES@KEK, Lohengrin@ELSA
- Far Side : new prototype
  - $\rightarrow$  pilote module (1M ch)

SiW-ECAL Design for Detectors (↔ ECFA WG3 &ILD)

- 2023: Prepare specifications for low occupancy, continous operations ASICs
  - power, rates, etc. Test of various ASICs hypothesis, Check for active cooling needs in ECAL
  - Specifiy requirement on precision on timing in PFA/PID Dedicated layers (LGADs) vs Bulk Timing
- 2024: Prepare design
  - Electronics, DAQ
  - Integrated cooling, if needed
  - Optimisation of the ECAL (granul, resolutions *E*, *t*)
  - Mechanics & monitoring
- 2025: Blueprint (EDR) of pilote module for Higgs factory

ILC meeting @ LCWS2023 - SLAC



### Developing a T-SDCHAL

Proposal sent to DRD6

#### New SemiDigital Hadronic Calorimeter with Multigap GRPC including timing capabilities

Groups involved IP2I, OMEGA, CIEMAT, Cordoba Univ., VUB, Yonsei, GNWN, SJTU, Tunis

#### **OBJECTIVES**

- 1. Simulation study of hadronic showers with time information
- 2. Simulation study of cooling system required for the T-SDHCAL unit based on the present knowledge of the Liroc ASIC power consumption as well as the other components to be used.
- 3. Mechanical structure with the cooling system
- 4. Conception and production of **fast-time electronics** (PETIROC/Liroc+TDC)
- 5. Conception of a thin and large ASU hosting the readout electronics to be associated to the MRPC in a cassette.
- 6. A **DAQ system** allowing the communication and the synchronization of a few T-SDHCAL units.
- 7. Construction of a **few T-SDHCAL units**.
- 8. Construction of cooling units for the T-SDHCAL units.
- 9. Validation of the new T-SDHCAL units in beam tests first in independent way and then with the other SDHCAL units.
- 10. Comparison with the simulation.



### Analog Hadronic CALorimeter - AHCAL


#### **DRD6** plans and people


Build a small AHCAL prototype ("EM stack") with continuous readout with hit timing capability

Task sharing between institutes working on CALICE AHCAL (DESY, U Göttingen, U Hamburg, U Heidelberg, KIT, U Mainz, Prague, Omega)

- Front-End ASIC (HD, Omega)
- Back-End / DAQ (KIT, Mainz, Prague)
- Megatiles (Mainz)
- Mechanics & Cooling (Mainz, HD, DESY)
- Common tasks for all: software, testbeams, analysis, ...







ILC meeting @ LCWS2023 - SLAC




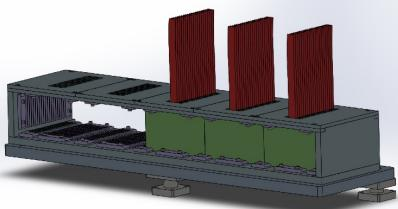
### **Forward Calorimeters**

#### Work on going on the LumiCal :

a major part of the collaboration is building an electromagnetic calorimeter for the LUXE experiment based on the LumiCal

- Silicon sensors (GaAs with traces have been also studied)
- New gluing technics under study
- Tungsten planes (1X0)
- Distance between tungsten planes : 1 mm
- Mechanical frame under study
- Electronic dedicated for collider (FLAME) has been slightly modified to cope with the low trigger rate of LUXE (1Hz)







The previous list of activities is not completed

Even if we are more centered now on the evaluation of the ILD for the circular machines, the work for ILC is not yet finish

#### We lack money and personpower

For hardware developments For simulation studies related to background and detector optimization (For ILC and FCCee) For more general integration aspects

We are open to new collaborators and also to new ideas which can improve our detector including new technologies

There is lot of interesting things to do







Thank you for your attention...