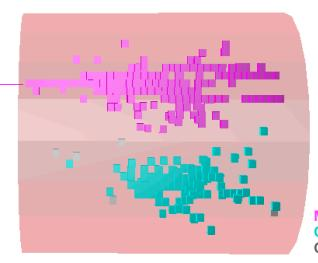
Pandora Particle Flow Algorithm Studies

With AHCAL 2018 Beam Test Data



Magenta: Charged Hadron Cyan: Neutral Hadron Grey: Unclustered Hits Daniel Heuchel (DESY) daniel.heuchel@desy.de Virtual CALICE Collaboration Meeting 25th March 2021

Work done in cooperation with Linghui Liu (University of Tokyo)



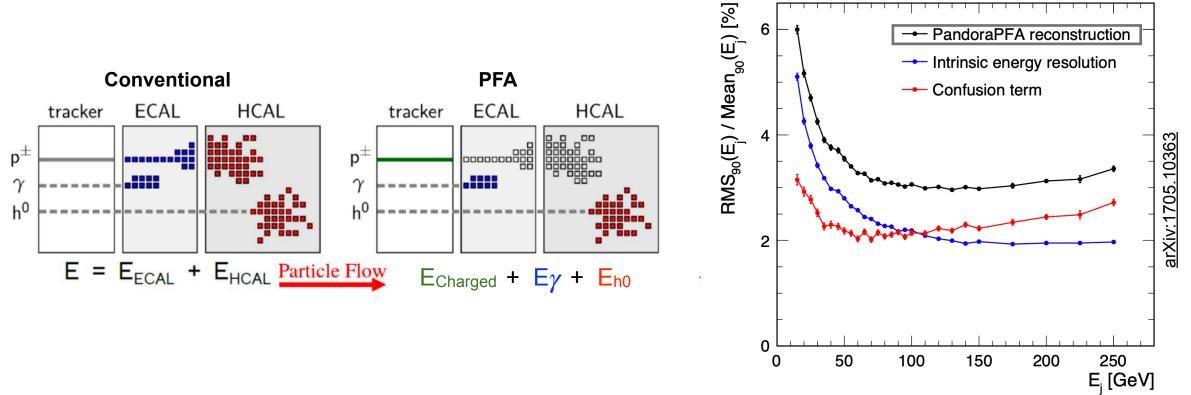


- Recap: Concept of Particle Flow & Confusion
- Motivation & Goals of Study
- Results: PandoraPFA Two Particle Reconstruction
- Summary & Outlook

Particle Flow Approach

The Key to Highest Precision

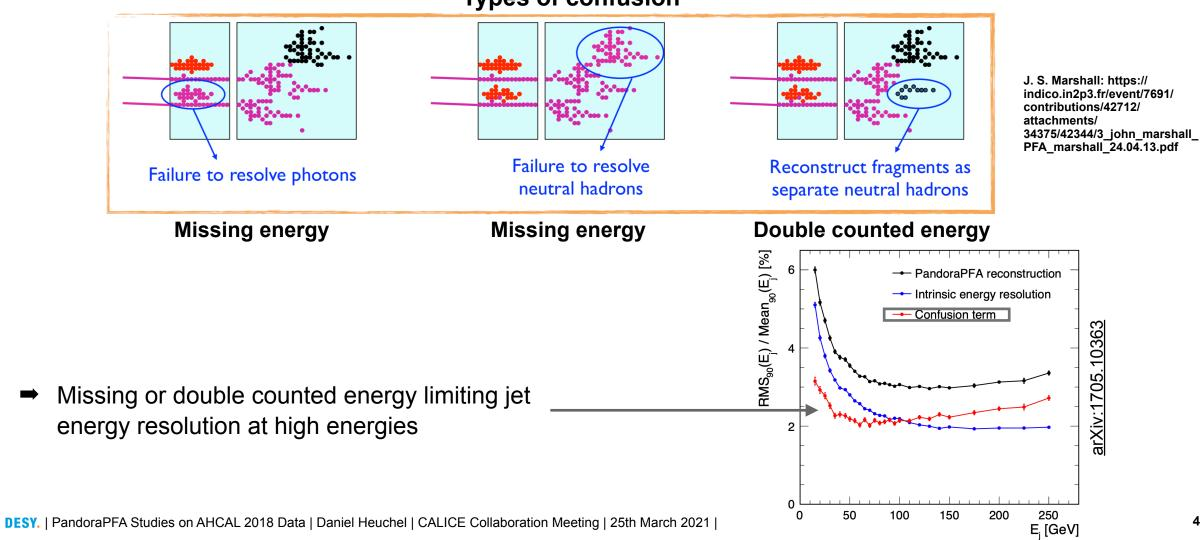
- Goal at future e⁺e⁻ collider experiments: Jet energy resolution of 3-4% for jet energies between 40-500 GeV
 - ➡ PFA: Measure energy/momentum of each particle with detector providing best resolution
 - ➡ Make use of excellent resolution of tracker (for ~60% charged particles in jets)



Confusion Scenarios

The Limit of Particle Flow Reconstruction

 Topologically or energetically confusing events could cause problems for PFA reconstruction: Types of confusion



Motivation and Goals of Studies I

PandoraPFA on AHCAL 2018 Prototype Data

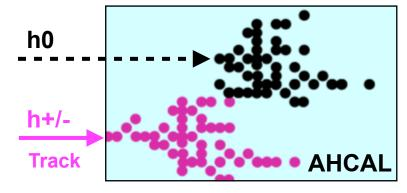
- Apply PandoraPFA on AHCAL 2018 beam test data and MC simulation
 - Evaluate simulated algorithm performance for standalone application & provide feedback on beam data
 - ➡ Compare performance on data & simulation
 - Study degree of confusion for different scenarios (particle energies, shower separation, leakage etc.)

Scenario 1 (Single Charged Hadron Event)

h+/-Track AHCAL

> Scenario is sensitive to double counted energy

Scenario 2 (Charged Hadron + Neutral Hadron Event)



 Scenario is sensitive to missing energy

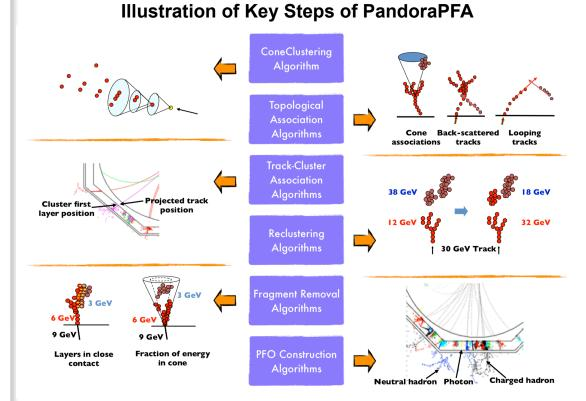
Motivation and Goals of Studies II

PandoraPFA on AHCAL 2018 Prototype Data

A comparable study was done for the AHCAL 2007 prototype (<u>https://arxiv.org/abs/1105.3417</u>)

Why do it again on AHCAL 2018 prototype data?

- Significant developments of PandoraPFA until now
 - Modular geometry drivers allow standalone application (instead of projection of data to ILD)
 - Relative easy plugin initialisation and implementation (leakage), etc.
- Latest AHCAL 2018 prototype:
 - Significant reduction of noise (SiPMs)
 - Very high and uniform granularity (22k channels)
 - Timing capabilities
- Single particle studies not done before



J. S. Marshall: https://indico.in2p3.fr/event/7691/contributions/42712/ attachments/34375/42344/3_john_marshall_PFA_marshall_24.04.13.pdf

Motivation and Goals of Studies II


PandoraPFA on AHCAL 2018 Prototype Data

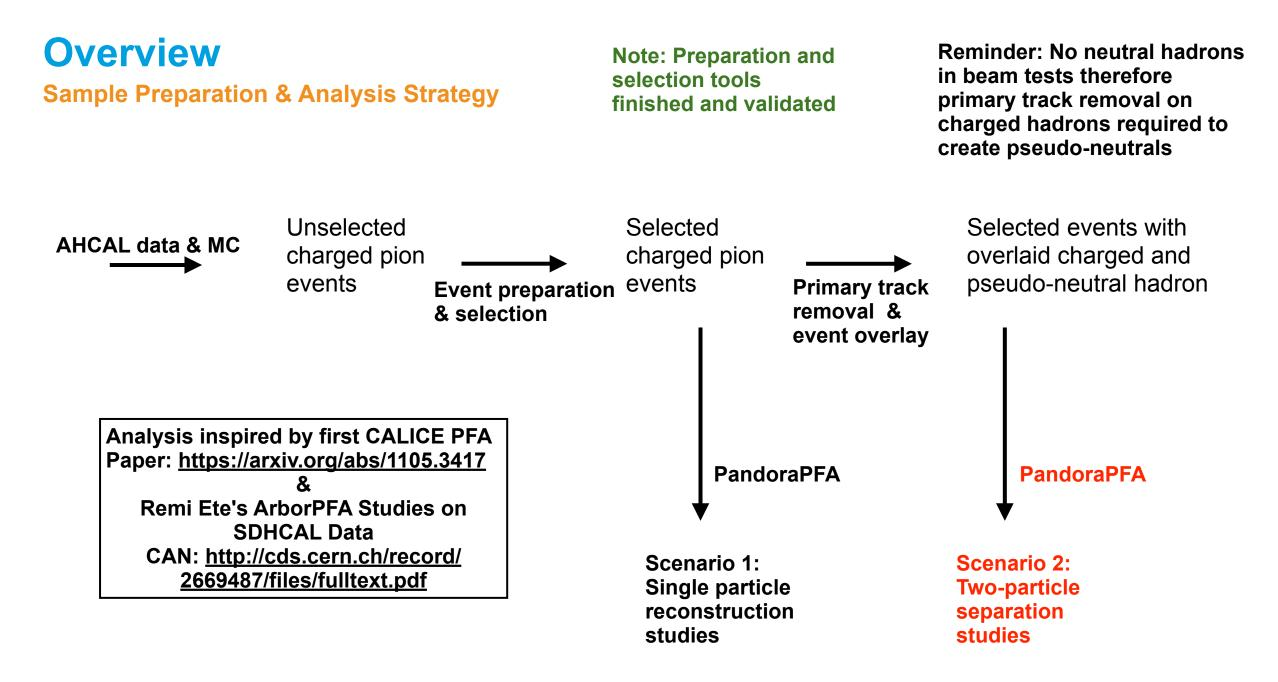
A comparable study was done for the AHCAL 2007 prototype (<u>https://arxiv.org/abs/1105.3417</u>)

Why do it again on AHCAL 2018 prototype data?

- Significant developments of PandoraPFA until now
 - Modular geometry drivers allow standalone application (instead of projection of data to ILD)
 - Relative easy plugin initialisation and implementation (leakage), etc.
- Latest AHCAL 2018 prototype:
 - Significant reduction of noise (SiPMs)
 - ➡ Very high and uniform granularity (22k channels)
 - Timing capabilities
- Single particle studies not done before

AHCAL 2018 Prototype: 38 layers within steel stack





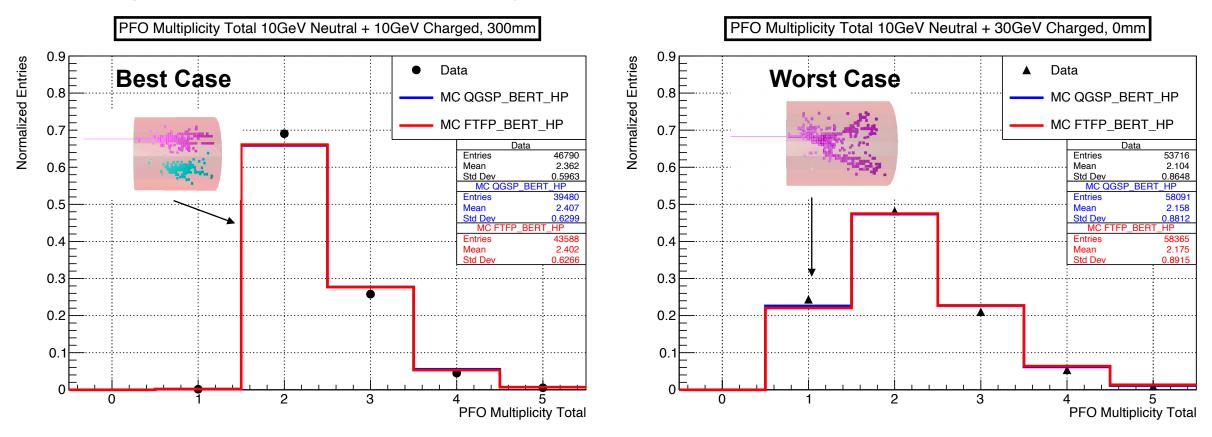
Sample and Selection Overview

PandoraPFA Two Particle Reconstruction

- Scenario: 10 GeV (pseudo-) neutral hadrons overlaid with 10 GeV or 30 GeV charged hadrons
 - Shower distance bins: 0, 50, 100, 150, 200, 250, 300 mm, width: ±25 mm
- Data: June Beam Test 2018 @ SPS CERN (~700k events), tracks: Delay wire chamber (by Linghui)
- MC: GEANT4 v.10.03, QGSP_BERT_HP & FTFP_BERT_HP (~1m events each), tracks: MC endpoint extrapo.
- Track momentum: 10 GeV or 30 GeV sharp
- Applied PID (based on BDT by Vladimir) for hadrons to remove beam contamination
- Event selection:
 - ➡ Punch through rejection & no cut on shower start layer (allow long. separation)
 - ➡ Charged hadron: track-hit match layer 1||2||3, track-to-detector-gap rejection
 - Requiring at least 10% of charged hadron energy associated to track (initial track association, no ECAL)

Total PFO Multiplicity - Examples

How many Reconstructed Particle Flow Objects?

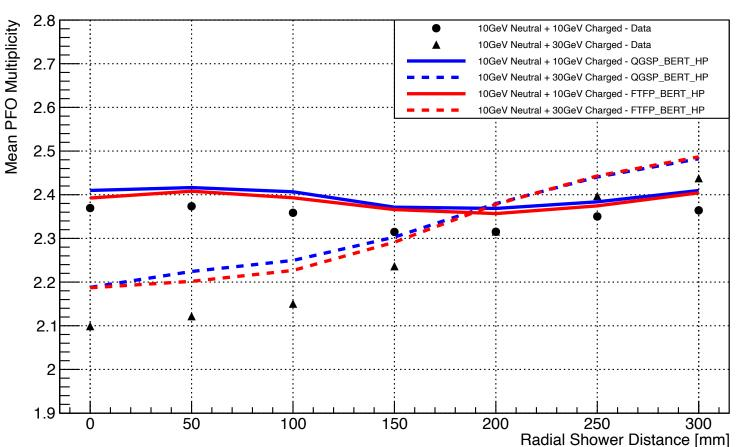


- Excellent data to MC agreement and general trends for PFO multiplicities as expected:
 - Best case: Clear separation Almost no events with neutral hadron absorbed, always 2 or more PFO's
 - ➡ Worst case: (Only) ~20% of events with neutral hadron is completely absorbed into charged hadron

Mean PFO Multiplicity

How many Reconstructed Particle Flow Objects on Average?

- Good data to MC agreement within 5%
 - But: Mean multiplicity is systematically lower for data as for single particle reconstruction
- 10GeV + 10GeV: Almost constant over increasing shower distance
- 10GeV + 30GeV: Growing with shower distance
 - With growing distance less absorption events (1 PFO)
 - Higher fragmentation within clustering because of higher energy



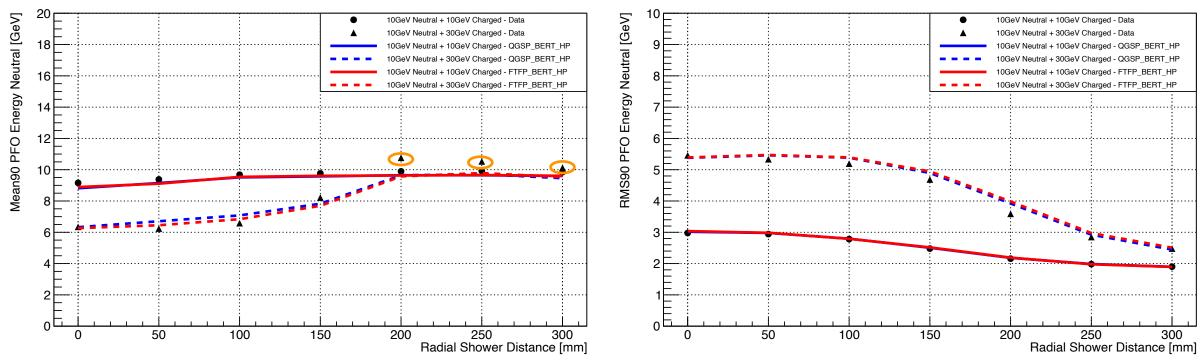
Mean Mulitplicity Total

PFO Energy Neutral Mean90 & RMS90

How well is the 10 GeV Neutral Hadron Reconstructed On Average by PandoraPFA?



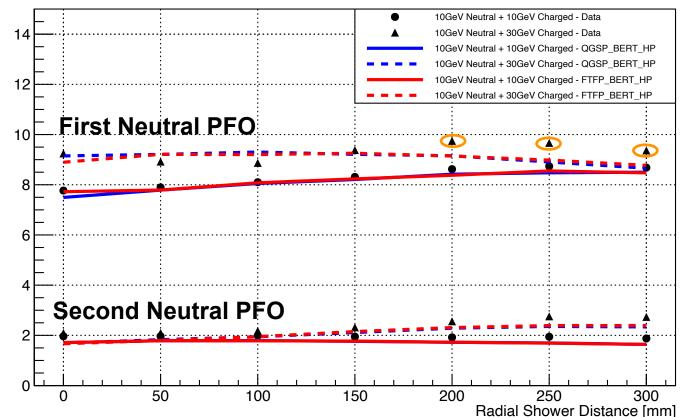
RMS90 PFO Energy Neutral



- Vicinity of 10 GeV charged hadron: Sufficient recovery of neutral hadron even at lowest shower distances
- Vicinity of 30 GeV charged hadron: More missing energy at low distances due to absorption, overestimation at far distances for data (currently under investigation)
- ➡ In general: The larger the distance between showers the preciser the reconstruction, good data to MC agreement

Mean Neutral PFO Energy - Events with 2 Neutral PFOs

How is the Energy Distributed Among Multiple Neutral PFOs?

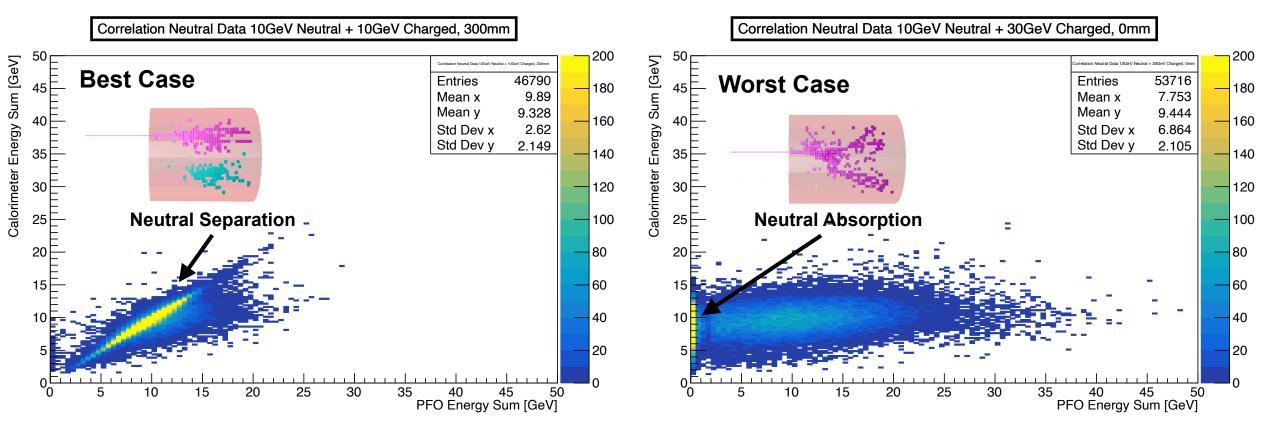


Mean PFO Energy Neutral 2 PFO

- If 2 neutral PFO's reconstructed: One
 PFO carrying most of the identified
 neutral hadron energy, second one only
 ~20%
 - Higher energy for 10 & 30 GeV scenario due to selection bias to double counted energy events
 - Overestimation of data for large distances for 10 & 30 GeV scenario
- Good data to MC agreement within 5%

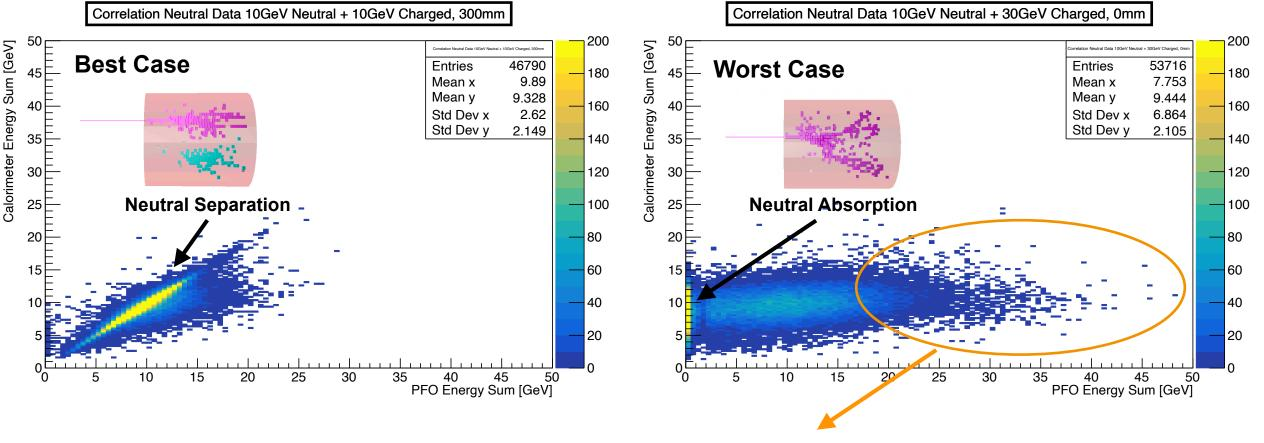
Neutral Hadron Energy: PFO vs. Calorimeter Energy Correlation

Visualisation Examples for Data



Neutral Hadron Energy: PFO vs. Calorimeter Energy Correlation

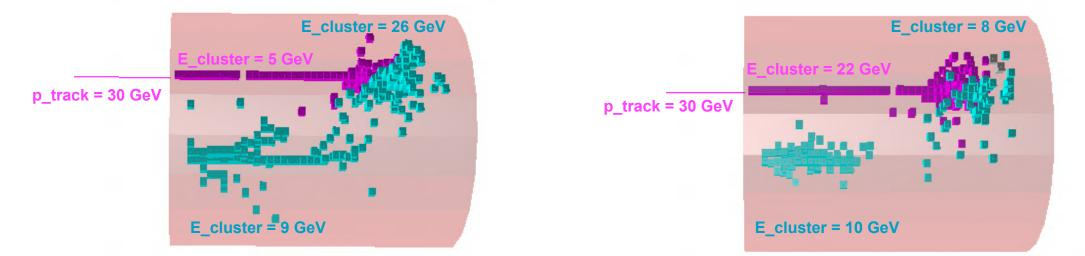
Visualisation Examples for Data



- Overestimation of neutral PFO energy?
 - Charged hadron hits are absorbed into neutral?

Intermezzo: Events with High Neutral PFO Energy

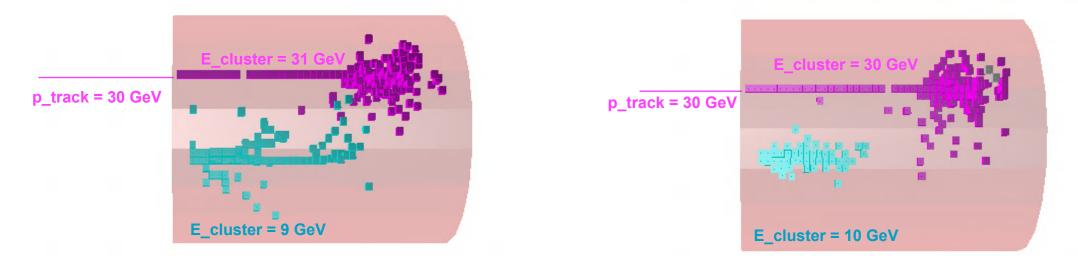
Illustration of Problematic Events & Solution Status



- For around 1% of events bad reconstruction: Re-clustering algorithms are not triggered!
 - Mostly for 10 GeV neutral + 30 GeV charged hadron scenarios if the charged hadron is transversally closer to calorimeter edge

Intermezzo: Events with High Neutral PFO Energy

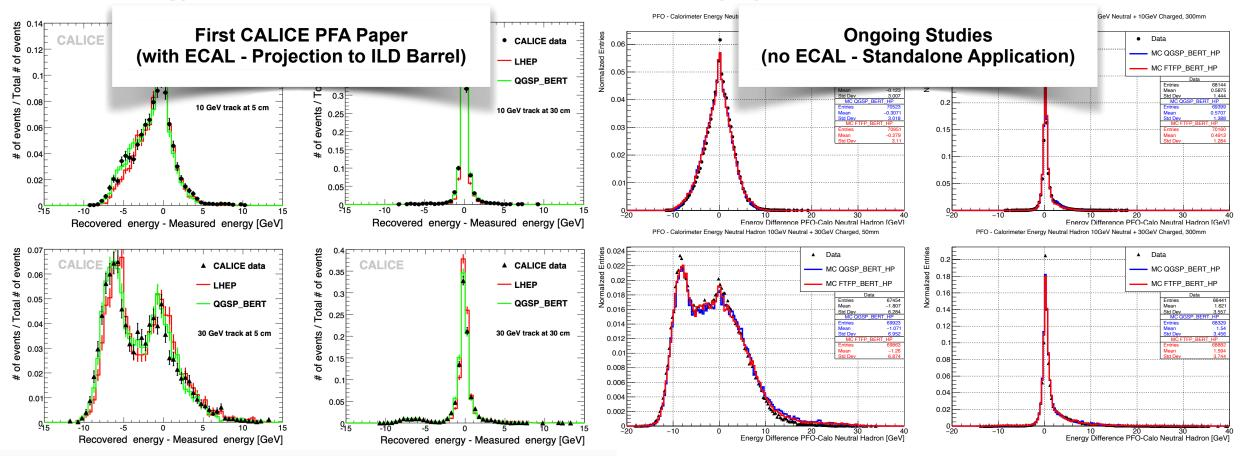
Illustration of Problematic Events & Solution Status



- For around 1% of events bad reconstruction: Re-clustering algorithms are not triggered!
 - Mostly for 10 GeV neutral + 30 GeV charged hadron scenarios if the charged hadron is transversally closer to calorimeter edge
- Problem tracked down with great support of J. Marshall
 - Currently "debugging", optimistic to fully enable the magic of PandoraPFA for this events and potential slight improvement for already "good" events

PFO Energy - Calorimeter Energy Neutral Hadron

Is the Energy of the Neutral Hadron Reconstructed Correctly by PandoraPFA?



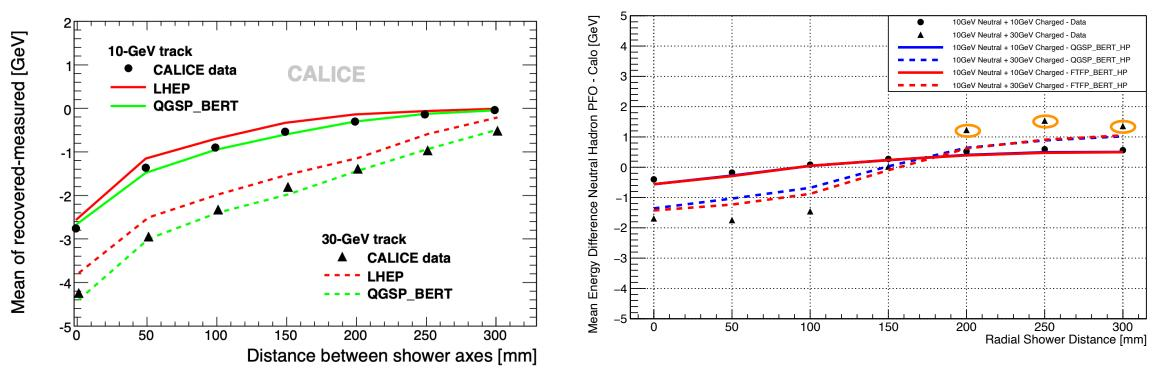
- Same features as for previous studies, but larger width and more pronounced tail to the right (high energy neutral PFO events)
 - Checked quantitatively for all distances

DESY. | PandoraPFA Studies on AHCAL 2018 Data | Daniel Heuchel | CALICE Collaboration Meeting | 25th March 2021 |

PFO Energy - Calorimeter Energy Neutral Hadron: Mean

First CALICE PFA Paper vs. Ongoing Studies

Mean Energy Reconstruction Difference Neutral Hadron

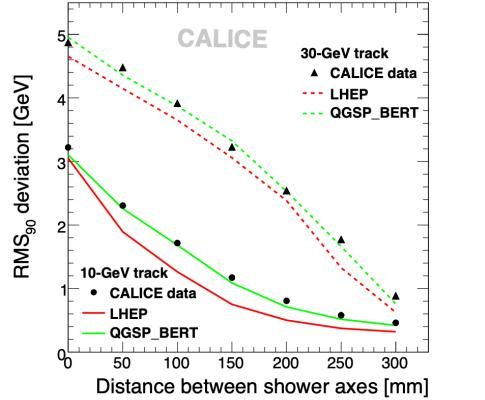


- Same rising trend for growing distance to 10 GeV and 30 GeV charged hadrons (but smaller offset, more flat)
- In general good data to MC agreement (data at large distances: more problematic events)
- In general good reconstruction performance

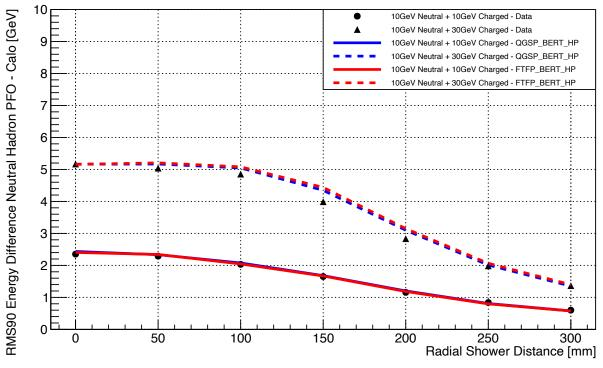
→ At low distances missing energy due to absorption, at high distances slight overestimation DESY. | PandoraPFA Studies on AHCAL 2018 Data | Daniel Heuchel | CALICE Collaboration Meeting | 25th March 2021 |

PFO Energy - Calorimeter Energy Neutral Hadron: RMS90

First CALICE PFA Paper vs. Ongoing Studies



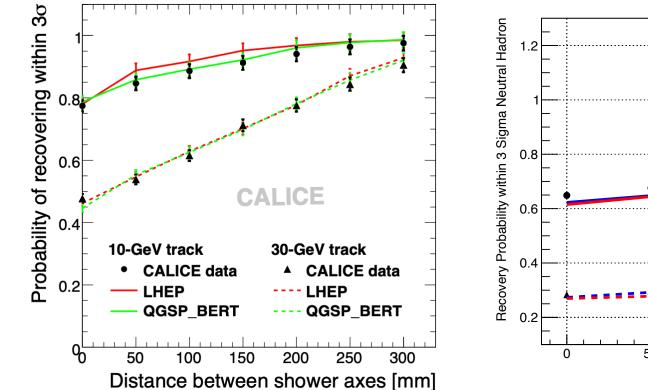
RMS90 Energy Reconstruction Difference Neutral Hadron



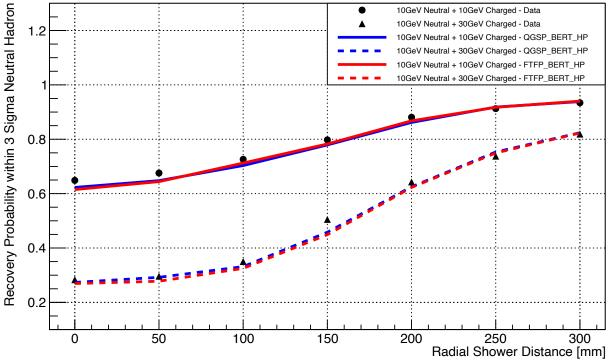
- Excellent data to MC agreement
- Slower falling trend for growing distance to 10GeV and 30GeV charged hadrons
 - ➡ Suspicion: Low distances very tricky without ECAL hits before AHCAL

Neutral Hadron Recovery Probability 3 Sigma

First CALICE PFA Paper vs. Latest Studies



Recovery Probability within 3 Sigma Neutral Hadron

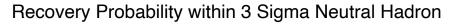


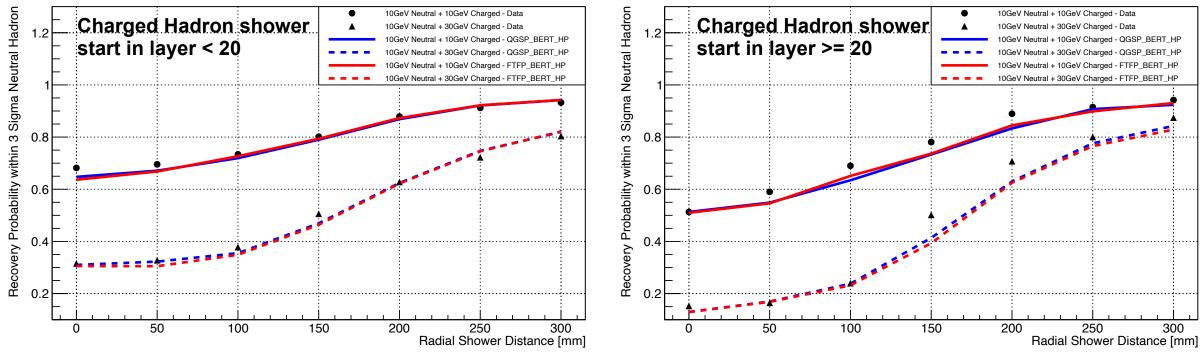
- Definition: Fraction of events for which PandoraPFA recovered neutral hadron energy within 3 sigma
 (sigma = width of neutral hadron energy sum of calorimeter measurement)
- Same rising trend for larger separation, but slower growing especially for vicinity of 30 GeV charged hadron
 - ➡ Excellent data to MC agreement, slightly worse performance for current studies (no ECAL?)

Neutral Hadron Recovery Probability 3 Sigma

Influence of Leakage/Longitudinal Separation

Recovery Probability within 3 Sigma Neutral Hadron





- For low distances: Leakage of charged hadron energy due to late shower start dominant
 - Energy from neutral hadron is absorbed causing significantly lower neutral hadron recovery probability
- For large distances: Additional longitudinal separation of showers pays off
 - ➡ Neutral to far away to suffer from leaking charged hadron, slightly improved neutral hadron recovery probability

Summary & Outlook

- Established well working PandoraPFA environment for reconstruction of AHCAL 2018 standalone events
- Results of PandoraPFA reconstruction for different two particle event scenarios:
 - ➡ In general good algorithm performance in terms of two particle separation
 - Remarkable agreement between data and MC
 - Expected trends for confusion observed in investigated scenarios (charged energy, transversal separation)
 - ➡ First look into dependency on longitudinal separation/leakage

Further Plans:

- "Debug" remaining fraction (~1%) of problematic events with feedback of PFA experts (J. Marshall)
- Further investigation of longitudinal separation/leakage, neutral reconstruction efficiency/purity on hit level
- Detailed confusion studies: Comparison to ILD jets (PFA parameter checks), different granularities, different energy thresholds

Summary & Outlook

- Established well working PandoraPFA environment for reconstruction of AHCAL 2018 standalone events
- Results of PandoraPFA reconstruction for different two particle event scenarios:
 - ➡ In general good algorithm performance in terms of two particle separation
 - Remarkable agreement between data and MC
 - Expected trends for confusion observed in investigated scenarios (charged energy, transversal separation)
 - ➡ First look into dependency on longitudinal separation/leakage

Thank you! (And special thanks to J. Marshall for his

continuous help to open Pandora's box!)



Further Plans:

- "Debug" remaining fraction (~1%) of problematic events with feedback of PFA experts (J. Marshall)
- Further investigation of longitudinal separation/leakage, neutral reconstruction efficiency/purity on hit level
- Detailed confusion studies: Comparison to ILD jets (PFA parameter checks), different granularities, different energy thresholds

Backup

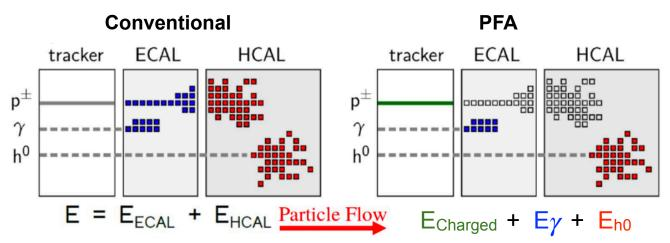
DESY. | PandoraPFA Studies on AHCAL 2018 Data | Daniel Heuchel | CALICE Collaboration Meeting | 25th March 2021 |



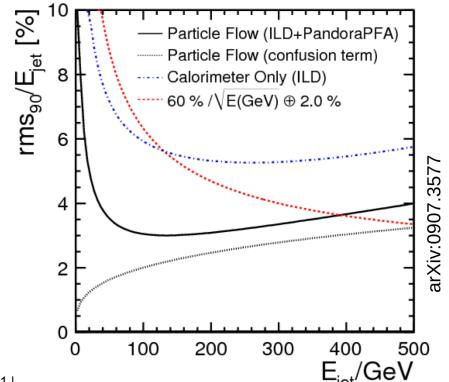
Particle Flow Approach

Reaching High Precision

- Goal at the ILC: Jet energy resolution of 3-4% for jet energies between 40-500 GeV
- Typical jet composition of 72% hadrons measured with poor hadronic energy resolution ~60%/ \sqrt{E}
- ➡ PFA: Measure energy/momentum of each particle with detector providing best resolution
 - ➡ 62% charged particles → tracker
 - ➡ 27% photons → ECAL
 - ➡ 10% neutral hadrons → ECAL + HCAL

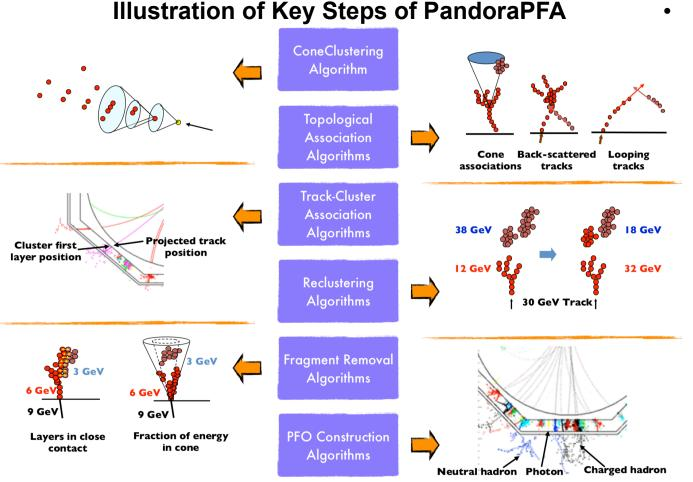






The Pandora Particle Flow Algorithm (PandoraPFA)

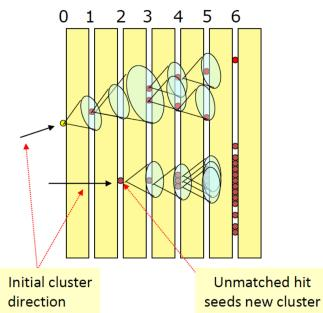
A Multi-Algorithm Pattern Recognition Tool



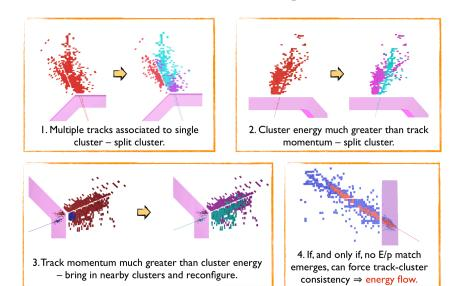
J. S. Marshall: https://indico.in2p3.fr/event/7691/contributions/42712/ attachments/34375/42344/3_john_marshall_PFA_marshall_24.04.13.pdf

- PandoraPFA: Complex multi-algorithm chain using pattern recognition for event reconstruction
 - Performs calorimeter hit clustering, topological associations, …
 - Highly recursive: Find most accurate reconstruction scenario
 - Overall goal: Distinguish energy depositions originating from charged and neutral particles in calorimeters and avoid confusion among those

Clustering



Re-Clustering



Track to Cluster Association

Tracks

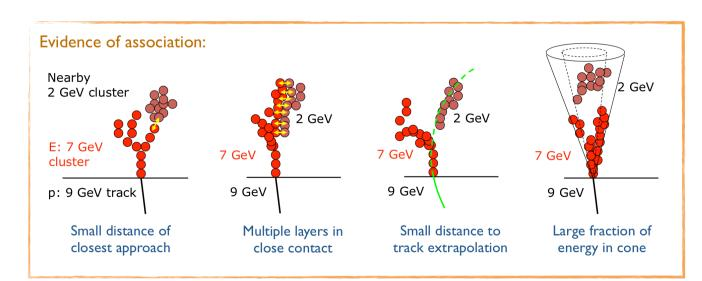
 \leftrightarrow

Clusters

- Track-cluster association algs match cluster positions and directions with helix-projected track states at calorimeter.
- In very high-density jets, reach limit of "pure" particle flow: can't cleanly resolve neutral hadrons in hadronic showers.
- Identify pattern-recognition problems by looking for significant discrepancies between cluster E and track p.
- Choose to recluster: alter clustering parameters or change alg entirely until cluster splits and consistent E/p achieved.

J. S. Marshall: https://indico.in2p3.fr/event/7691/contributions/42712/ attachments/34375/42344/3_john_marshall_PFA_marshall_24.04.13.pdf

Fragment Removal

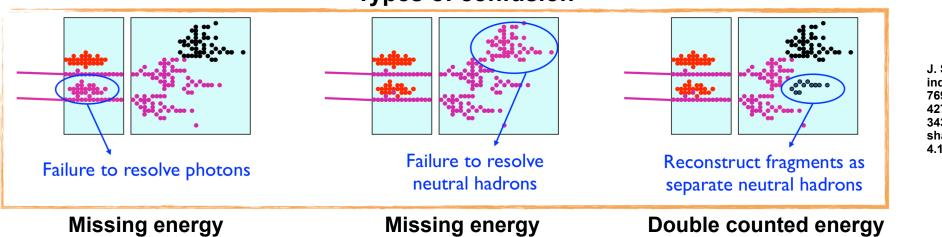


DESY. | PandoraPFA Studies on AHCAL 2018 Data | Daniel Heuchel | CALICE Collaboration Meeting | 25th March 2021 |

Confusion Scenarios

The Limit of Particle Flow Reconstruction

- **Topologically or energetically confusing** events could cause problems for PFA reconstruction:
 - Missing or double counted energy limiting jet energy resolution at high energies



Types of confusion


J. S. Marshall: https:// indico.in2p3.fr/event/ 7691/contributions/ 42712/attachments/ 34375/42344/3_john_mar shall_PFA_marshall_24.0 4.13.pdf

- Crucial requirements for Particle Flow designed detector systems keeping confusion on considerable level:
 - Calorimeters within magnetic coil for proper track-cluster associations
 - ➡ High granularity calorimeters to fully exploit pattern recognition algorithms

The Analog Hadron Calorimeter (AHCAL) @ ILD

Designed for Particle Flow Reconstruction

- Highly granular sampling calorimeter for the International Large Detector
 - ➡ Total of ~8 million single channels: Wrapped scintillator tile coupled to SiPM readout
- HCAL Base Unit: 36 · 36 cm² featuring 4 ASICs reading out 144 channels
- Fully integrated detector design to octagonal cylinder
 - ➡ Front-end readout electronics, internal LED calibration system, no cooling within active layers




The Analog Hadron Calorimeter Prototype 2018



A Highly Granular SiPM-on-tile Sampling Calorimeter

- 38 layer steel sampling calorimeter (~4 λ_n) featuring a total of ~22k channels
- Active layers (72 x 72 cm²) consisting of 576 channels
 - One channel: Silicon-Photomultiplier (SiPM) coupled to wrapped scintillating tile (3 x 3 cm²)
- **Compact design**: Fully integrated front-end readout electronics, no active cooling
- In 2018: Three successful test beam campaigns at SPS CERN collecting electron/muon/pion data



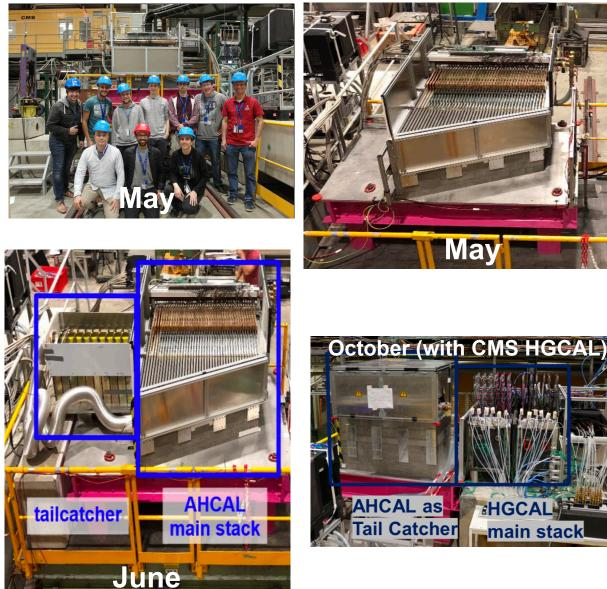
38 layers within steel absorber stack

DESY. | PandoraPFA Studies on AHCAL 2018 Data | Daniel Heuchel | CALICE Collaboration Meeting | 25th March 2021 |

The CALICE AHCAL Beam Test Campaigns 2018

May, June and October @ SPS Cern

- Three successful beam test campaigns at SPS CERN in 2018
- Data sets: •
 - Muons, electrons, pions
 - Energies: 10 200 GeV
 - Events: Multiple 10 million, also at different detector positions
- For this studies: June 2018 beam test data •



HGCA

main stack

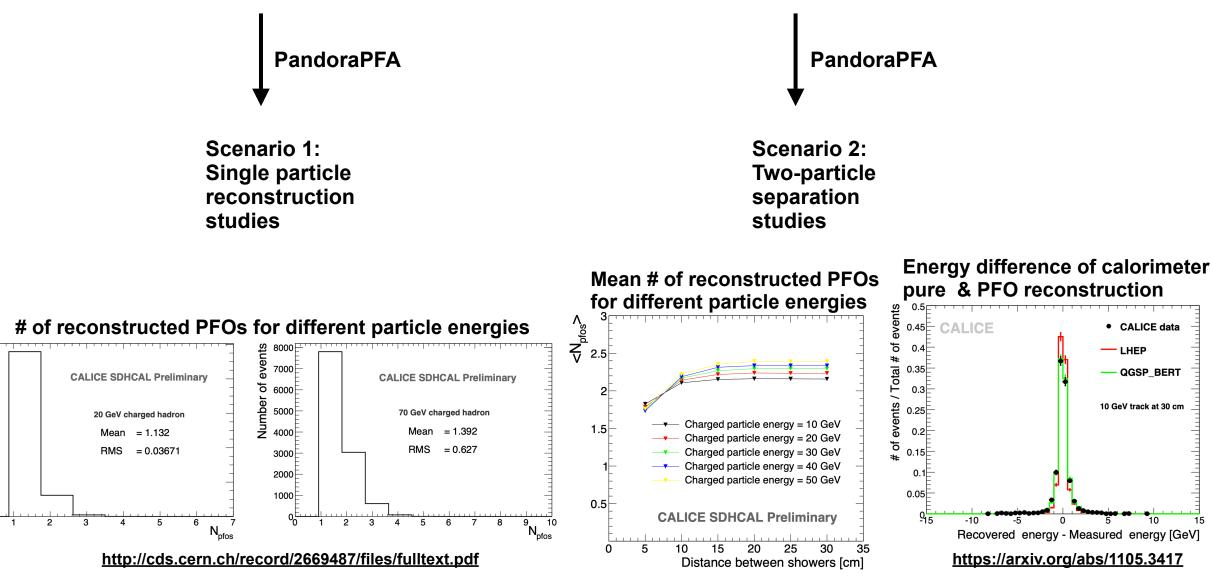
Analysis Examples

Number of events

40

20

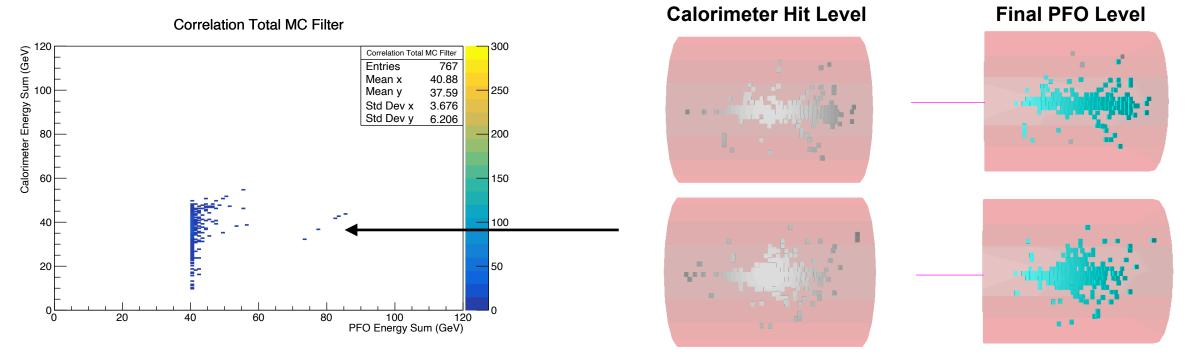
PandoraPFA on AHCAL 2018 Prototype Data



DESY. | PandoraPFA Studies on AHCAL 2018 Data | Daniel Heuchel | CALICE Collaboration Meeting | 25th March 2021 |

Isolated Hit Merging Algorithm - PandoraPFA


Diagonal "Gap" Events




- 98% of diagonal events (non working track-cluster assignment) caused by PandoraPFA's "Isolated Hit Merging" algorithm
 - Topological gap in primary track of first layers causes algorithm to "cut off" hits which makes track-cluster assignment impossible
 - ➡ Fine granularity of ECAL in front missing allowing first assignment of track before AHCAL

High Energy Events in 20 GeV Pion Beam Test Data


Examples - Multi Particle Events?



Energy in Calorimeter: ~40 GeV



Energy in Calorimeter: ~42 GeV



Energy in Calorimeter: ~38 GeV

DESY. | PandoraPFA Studies on AHCAL 2018 Data | Daniel Heuchel | CALICE Collaboration Meeting | 25th March 2021 |

Sample Preparation & Selection Tools

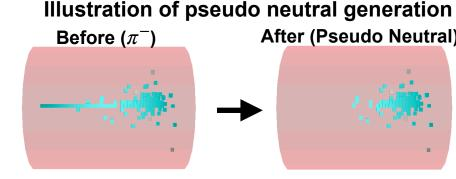
Sample Preparation & Selection Tools

Overview & Status

- Event Selection:
 - Shower start finder algorithm: Implemented and optimised in cooperation with Jonas Mikhaeil
 - PID (Boosted Decision Tree): <u>Talk by V. Bocharnikov</u>
 - Event filter: Implemented with selection criteria on shower start layer, shower position, track quality, etc.
- Event Preparation for PandoraPFA:
 - MIP to GeV conversion: Implemented for EM and HAD scale
 - Event overlay: Implemented
 - Data tracks from DWC and MC tracks: Implemented and validated
 - Primary track removal (based on shower start layer): Implemented and validated

Event Display Reconstructed trac

Illustration of implemented tracks





After (Pseudo Neutral)


Delay Wire Chambers (DWC)

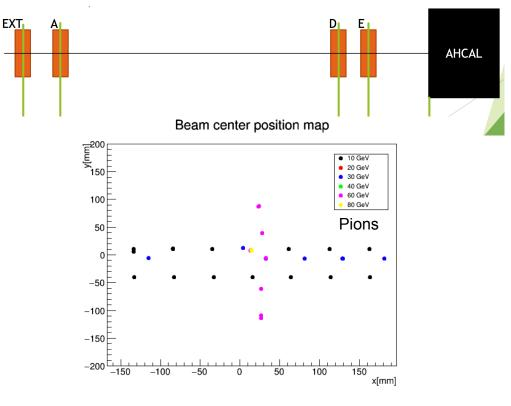
Providing Tracks for Beam Test Events

- Beam Test June 2018 at SPS CERN: Four 100 x 100 mm² delay wire chambers (MWPCs)
- Position resolution of each chamber: ~600 μm
 - Sub-mm resolution at AHCAL
- Information extracted:
 - Reconstructed track for each event
 - Position calibration (Prototype moved on X-Y stage during beam test for position scans)
 - Measurement of scintillator tile gaps

Work done by Linghui Liu (U. Tokyo)

(https://agenda.linearcollider.org/event/8368/contributions/44971/ attachments/35214/54544/LL_AHCALmain_2019.pdf)





Track Quality Check

Implemented MC and Data Tracks for PandoraPFA Studies

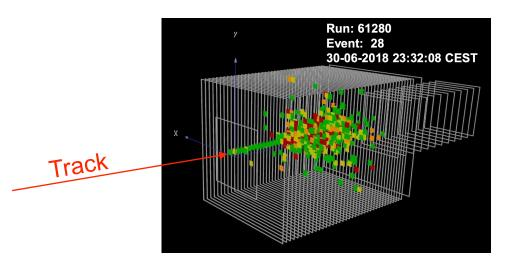
- Data tracks: Reconstructed from DWC of beam test
- MC tracks: MC primary particle endpoint position X/Y extrapolation
- ➡ Track quality?

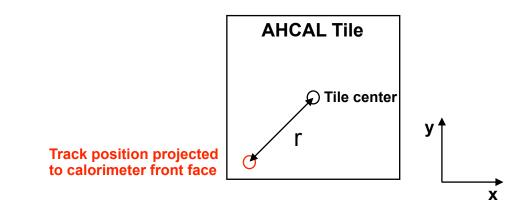
How well does track position at calorimeter front face agree with cog in X/Y of event (central shower axis)?

How well does track hit first triggered channel of primary track in layer 1?

Does track hit any triggered channel in layer 1 at all?

Note: Tracks almost completely straight since no B-field present and particles almost only with p_z

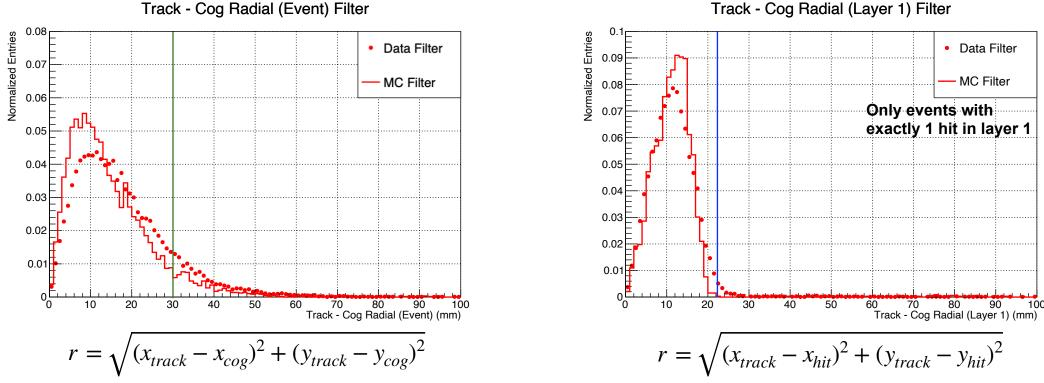




Track Quality Results 20 GeV π^-

Precise Tracks for PandoraPFA Reconstruction

Definition Filter: Applied BDT-PID, Shower start layer < 20, Hit in layer 1+2+3



Track - Cog Radial (Event) Filter

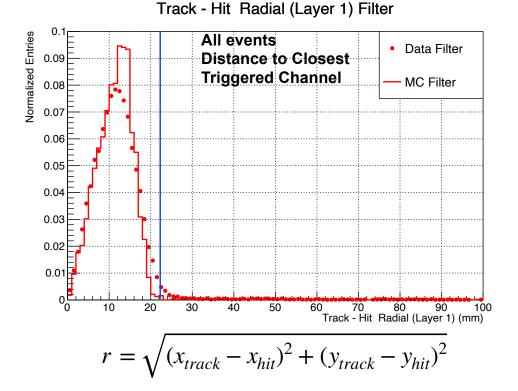
- Excellent agreement of track and cog (central shower axis) position: ٠
 - 88.5% (data) and 93% (MC) of events within 30 mm distance (one tile length)
- Most of the tracks hit triggered channel of primary track in layer 1: •
 - 98.2% (data) and 99% (MC) of events within 22 mm radius (tile center corner distance)

DESY. | PandoraPFA Studies on AHCAL 2018 Data | Daniel Heuchel | CALICE Collaboration Meeting | 25th March 2021 |

Track Quality Results 20 GeV π^-

Precise Tracks for PandoraPFA Reconstruction

Definition Filter: Applied BDT-PID, Shower start layer < 20, Hit in layer 1+2+3



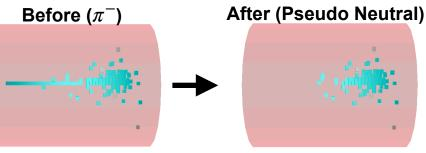
- Most of the tracks hit a triggered channel in layer 1:
 - ⇒ 97.5% (data) and 98.5% (MC) of events within
 22 mm radius (tile center corner distance)
 - Similar results achieved for:
 - Less strict filter options in terms of hit requirements in first layers
 - → Lowest energy scenario of 10 GeV π^-
 - ➡ Excellent track quality validated for data and MC

Finding and Removing Primary Track

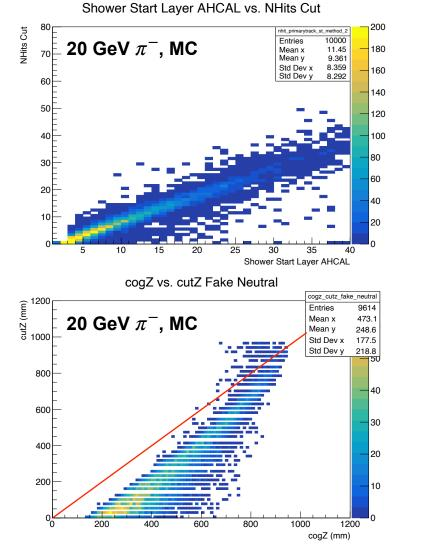
The Method for Creating Pseudo Neutral Hadrons

- Conditions for hit to be considered as primary track hit and being removed:
 - Hit located in layer before shower start layer 1
 - Hit position within r = 60mm to cogX/Y of shower (central shower axis)
 - Hit energy < 3 MIP
- Method robust and working well: •
 - # cut hits (primary track) well correlated with shower start layer
 - Z position of potentially last cut hit well before cogZ for most events



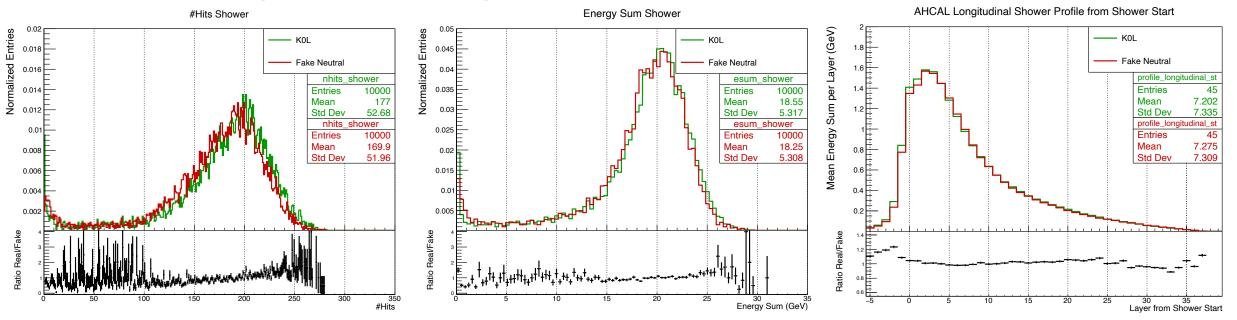






Comparison: Real vs. Pseudo Neutrals 20 GeV (MC)

Validation of Primary Track Removal Algorithm



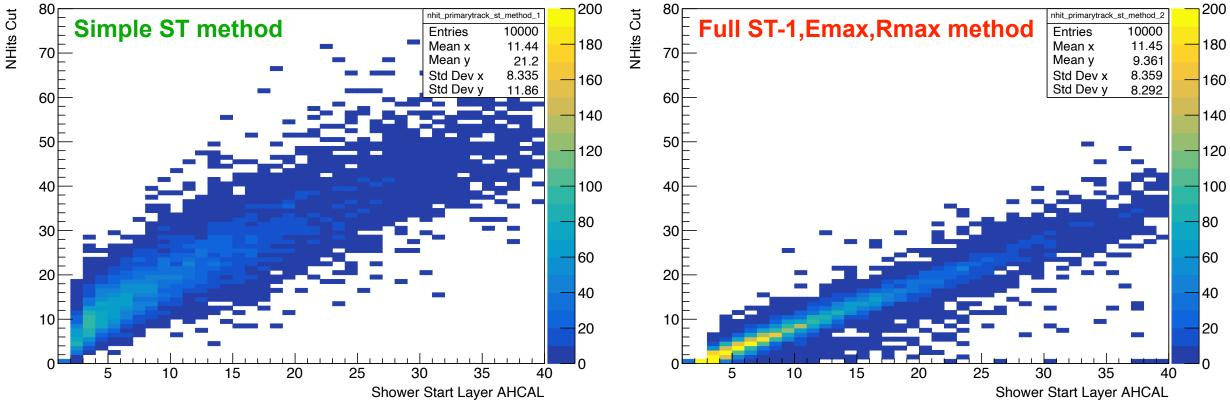
- In general good agreement between real neutrals (K0L) and pseudo neutrals (cut π⁻) in number of hits, energy sum and longitudinal shower profile
- ➡ Pseudo-neutrals validated for charged-neutral separation studies (response and topology)

Number of Hits (Primary Track) vs. Shower Start Layer

Validation of Method

Shower Start Layer AHCAL vs. NHits Cut

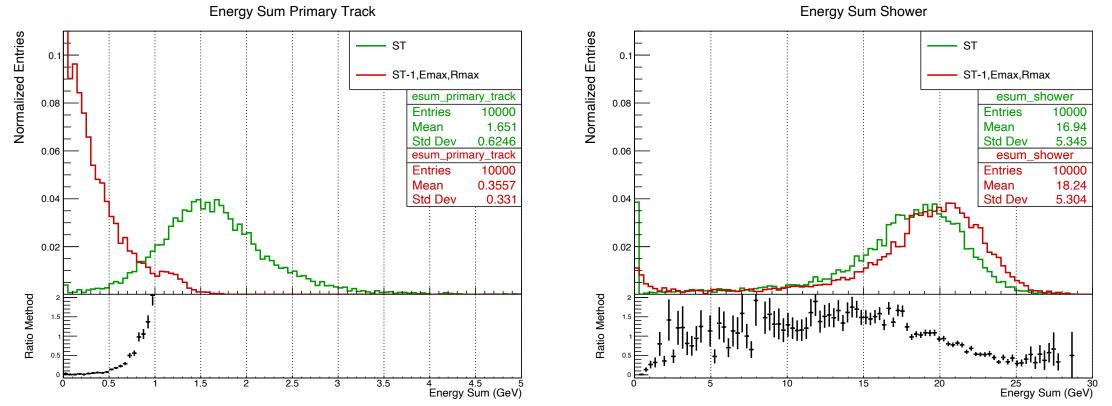
Shower Start Layer AHCAL vs. NHits Cut



- Too many hits cut away for simple ST method
- Much better correlation of shower start layer and cut nHits of classified primary track for advanced method (#Cut hits ≈ #shower starter layer)

Energy Sum: Primary Track and Shower Hits

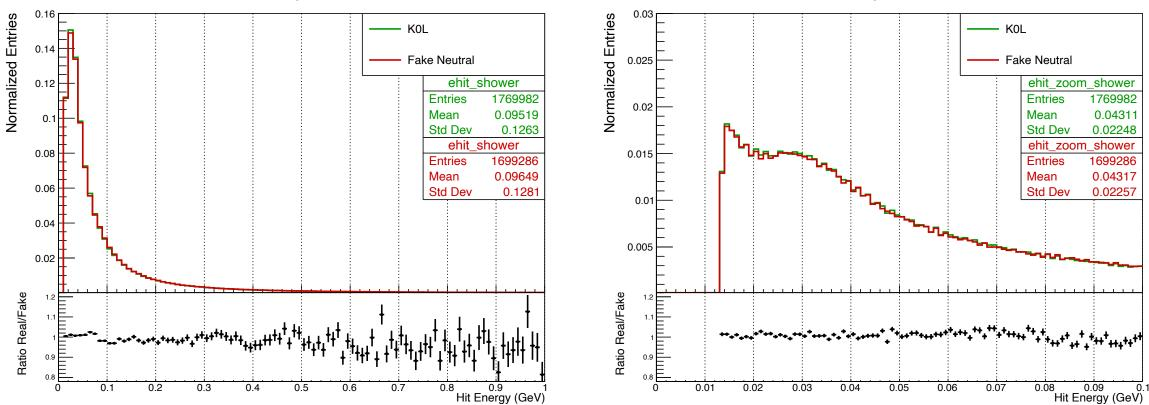
Validation of Method



- Shower energy sum much closer to 20 GeV for advanced method
 - Too much hits and therefore energy cut away with simple method
 - Simple estimate: Upper primary track energy sum expected for perfect 40 hit MIP track:
 0.0268 GeV (1 MIP) * 40 (layers) * 1.4 (landau-gaussian mean) = ~1.5 GeV

DESY. | PandoraPFA Studies on AHCAL 2018 Data | Daniel Heuchel | CALICE Collaboration Meeting | 25th March 2021 |

Hit Energy Real vs. Pseudo Neutrals



Hit Energy Shower Zoom

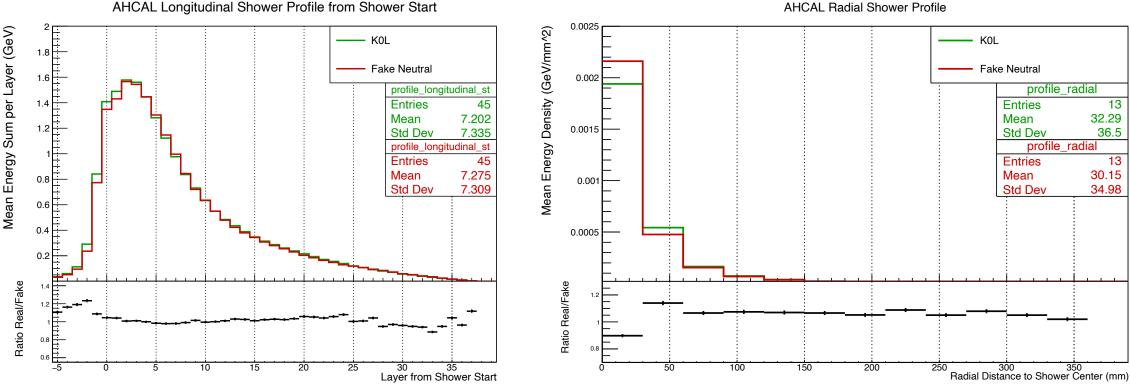
Hit Energy Shower

• Very good agreement, even for low energy hits (within 2%)

Shower Profiles: Longitudinal & Radial

Real vs. Pseudo Neutrals

Simple radial profile code: 13 concentric circle areas, no fractional sharing of tile energy between two circle areas if overlap at edge

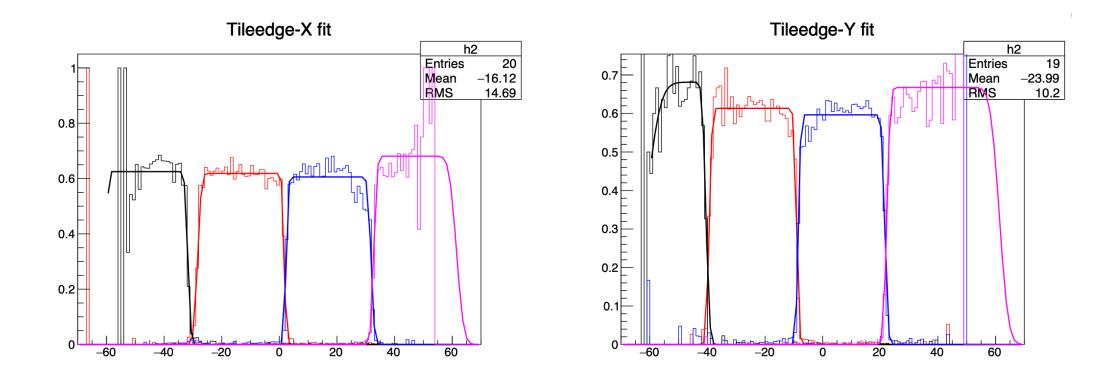


AHCAL Longitudinal Shower Profile from Shower Start

- Reasonable agreement for shower profiles: •
 - Longitudinal: ~20% discrepancy ±2 layer around shower start layer
 - Radial: ~10-15% discrepancy for first two bins / innermost two circles

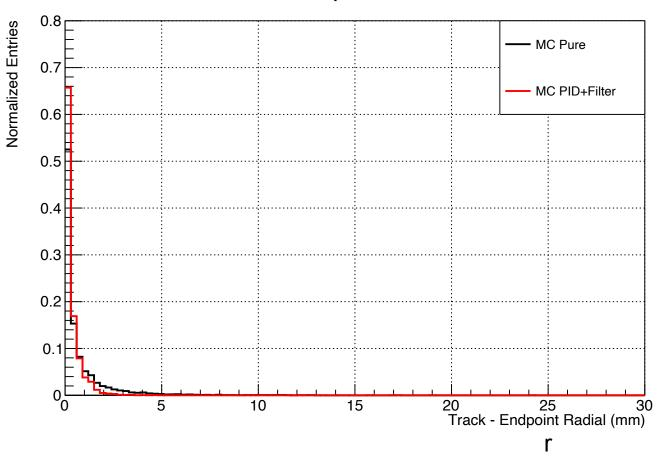
DESY. | PandoraPFA Studies on AHCAL 2018 Data | Daniel Heuchel | CALICE Collaboration Meeting | 25th March 2021 |

Scintillator Tile Gaps Measurements DWC Example



MC: Track to MC Endpoint Position Comparison

Track Quality Study



Track - Endpoint Radial MC


- Only events with primary particle endpoint z within calorimeter
- Radial distance in x-y plane:

$$r = \sqrt{(x_{track} - x_{endpoint})^2 + (y_{track} - y_{endpoint})^2}$$

- Very good agreement between implemented MC track and "truth MC track"
 - ➡ 100% of events within 10 mm distance

Basics of Overlay Processor

Estimate of Radial Distance Covering



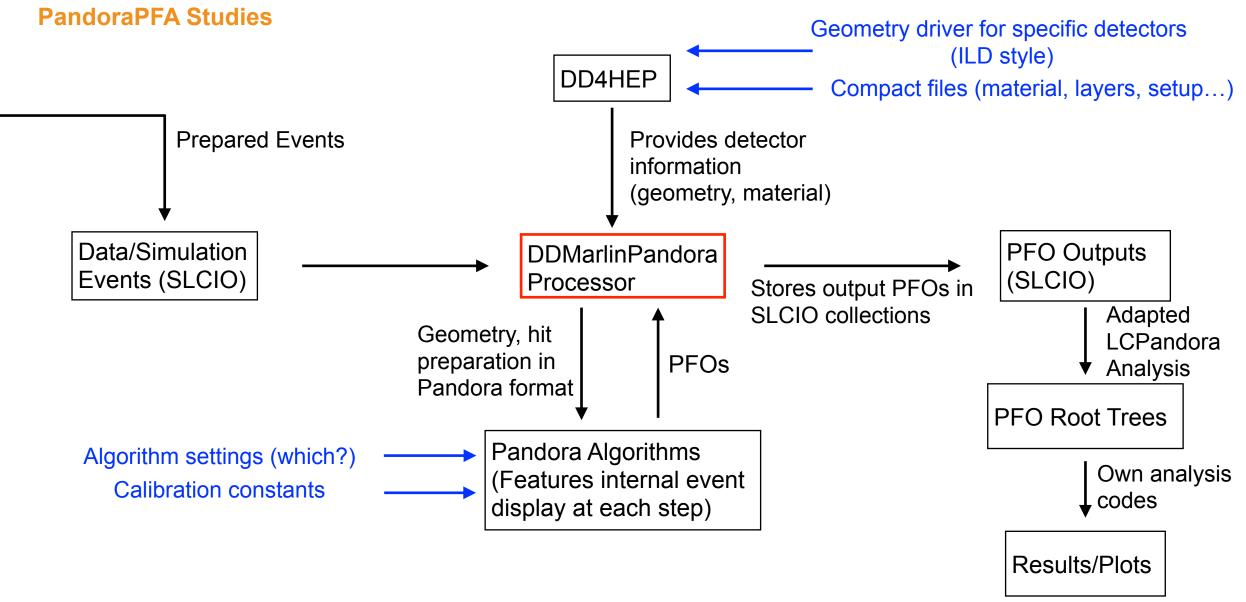
Magenta: Charged Hadron Cyan: Neutral Hadron Grey: Unclustered Hits

- Overlay processor implemented and working well (<u>https://stash.desy.de/projects/CALICE/repos/</u> <u>calice_analysis/browse/addonProcs/src/MergeProcessor.cc</u>) - Big thanks to Linghui for great work and synchronisation on that!
- Requirements (not available in general ILD version):
 - Proper flagging of merged output hits and saving of individual output collection 1,2 and merged
 - Proper handling of MIP threshold Apply 0.5 MIP cut only on overlaid hits
 - ➡ Radial shower distance saving according to cogX,Y of shower pairs
 - ➡ Subsequent event overlay from two input (neutral & charged) LCIO collections



The PandoraPFA Framework: Implementation, Calibration & Basic Checks

Framework / Data Flow Diagram



Setting up the PandoraPFA Framework

Technical Challenges & Solutions

Many aspects considered while implementing PandoraPFA from a 4π detector setup (like ILD) to our AHCAL standalone (+tracks) scenario:


- Simplified detector geometry and related geometry drivers
 - Careful implementation
- No real tracker, ECAL, muon detector, no B-field
 - Disable/Re-write related parts code in interface processor
 - Re-define so-called pseudo layer plugin
 - Enable algorithm chain step-by-step and check for dependencies, internal cuts & problems (# sub-algorithms/event ~65-90)
- Detector gap implementation
- Internal Pandora energy calibration
- Check available plugins (PID, software compensation,...)

Typical algorithm chain for 1 event

		J I i i i	J
[VERBOSE	"MyDDHCALPandora"]	> Running Algorithm: Alg0001, CaloHitPreparation
	VERBOSE	"MyDDHCALPandora"]	> Running Algorithm: Alg0002, EventPreparation
	VERBOSE	"MyDDHCALPandora"]	> Running Algorithm: Alg0003, ClusteringParent
	VERBOSE	"MyDDHCALPandora"]	> Running Algorithm: Alg0004, ConeClustering
	VERBOSE	"MyDDHCALPandora"]	> Running Algorithm: Alg0005, TopologicalAssociationParent
			> Running Algorithm: Alg0006, LoopingTracks
	VERBOSE	"MyDDHCALPandora"	> Running Algorithm: Alg0007, BrokenTracks
	VERBOSE	"MyDDHCALPandora"]	> Running Algorithm: Alg0008, ShowerMipMerging
			> Running Algorithm: Alg0009, ShowerMipMerging2
	VERBOSE	"MyDDHCAL Pandora"]	> Running Algorithm: Alg0010, BackscatteredTracks
	VERBOSE	"MyDDHCAL Pandora"]	> Running Algorithm: Alg0011, BackscatteredTracks2
		"MyDDHCAL Pandora"]	> Running Algorithm: Alg0012, ShowerMipMerging3
		"MyDDHCAL Pandora"]	> Running Algorithm: Algo012, ShowerMipMerging4
			> Running Algorithm: Algo014, ProximityBasedMerging
		"MyDDHCAL Pandona"]	> Running Algorithm: Algo015, TrackClusterAssociation
			> Running Algorithm: Alg0016, ConeBasedMerging
			> Running Algorithm: Alg0015, TrackClusterAssociation
			> Running Algorithm: Alg0017, MipPhotonSeparation
		MyDDHCALPanaora J	> Running Algorithm: Alg0015, TrackClusterAssociation
			> Running Algorithm: Alg0018, SoftClusterMerging
			> Running Algorithm: Alg0015, TrackClusterAssociation
			> Running Algorithm: Alg0019, IsolatedHitMerging COUSIC
			> Running Algorithm: Alg0020, SplitTrackAssociations
			> Running Algorithm: Alg0015, TrackClusterAssociation
			> Running Algorithm: Alg0048, SplitMergedClusters
			> Running Algorithm: Alg0015, TrackClusterAssociation
			> Running Algorithm: Alg0050, TrackDrivenMerging
[> Running Algorithm: Alg0015, TrackClusterAssociation
			> Running Algorithm: Alg0051, ResolveTrackAssociations
	VERBOSE	"MyDDHCALPandora"]	> Running Algorithm: Alg0015, TrackClusterAssociation
	VERBOSE	"MyDDHCALPandora"]	> Running Algorithm: Alg0020, SplitTrackAssociations
	VERBOSE	"MyDDHCALPandora"]	> Running Algorithm: Alg0015, TrackClusterAssociation
	VERBOSE	"MyDDHCALPandora"]	> Running Algorithm: Alg0048, SplitMergedClusters
	VERBOSE	"MyDDHCALPandora"]	> Running Algorithm: Alg0015, TrackClusterAssociation
	VERBOSE	"MyDDHCALPandora"]	> Running Algorithm: Alg0053, TrackDrivenAssociation
	VERBOSE	"MyDDHCALPandora"]	> Running Algorithm: Alg0015, TrackClusterAssociation
,	VERBOSE	"MyDDHCALPandora"]	> Running Algorithm: Alg0020, SplitTrackAssociations
	VERBOSE	"MyDDHCALPandora"]	> Running Algorithm: Alg0015, TrackClusterAssociation
			> Running Algorithm: Alg0048, SplitMergedClusters
			> Running Algorithm: Alg0015, TrackClusterAssociation
			> Running Algorithm: Alg0054, ExitingTrack gleFine>
			> Running Algorithm: Alg0015, TrackClusterAssociation
			> Running Algorithm: Alg0056, TrackPreparation
			> Running Algorithm: Alg0015, TrackClusterAssociation
			> Running Algorithm: Alg0057, LoopingTrackAssociation Widths
			> Running Algorithm: Alg0058, TrackRecovery or Daniel define the
			> Running Algorithm: Alg0059, TrackRecoveryHelix
			> Running Algorithm: Alg0060, TrackRecoveryInteractions
			> Running Algorithm: Algoood, MainFragmentRemovaleedSeparation
			> Running Algorithm: Algo062, NeutralFragmentRemoval
			> Running Algorithm: Algo063, PhotonFragmentRemoval
			> Running Algorithm: Alg0064, ClusterPreparation
			> Running Algorithm: Alg0064, ClusterPreparation > Running Algorithm: Alg0065, ForceSplitTrackAssociations
			> Running Algorithm: Alg0066, PfoCreation
		MyDDHCALPanaora"	> Running Algorithm: Alg0067, PfoPreparation
	VERBOSE	MyDDHCALPandora"]	> Running Algorithm: Alg0068, VisualMonitoring CC = Recluste

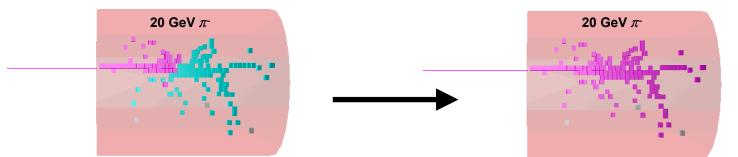
Pandora Visual Monitoring

Hits, Clusters & PFOs



Magenta: Charged Hadron Cyan: Neutral Hadron Yellow: Photon Grey: Unclustered Hits

- Cylinder: Existing HCAL end-cap class used for our setup
- Pandora visual monitoring displaying hits, clusters, tracks and PFOs at different reconstruction steps
 - Great tool to precisely track down technical problems and problematic events

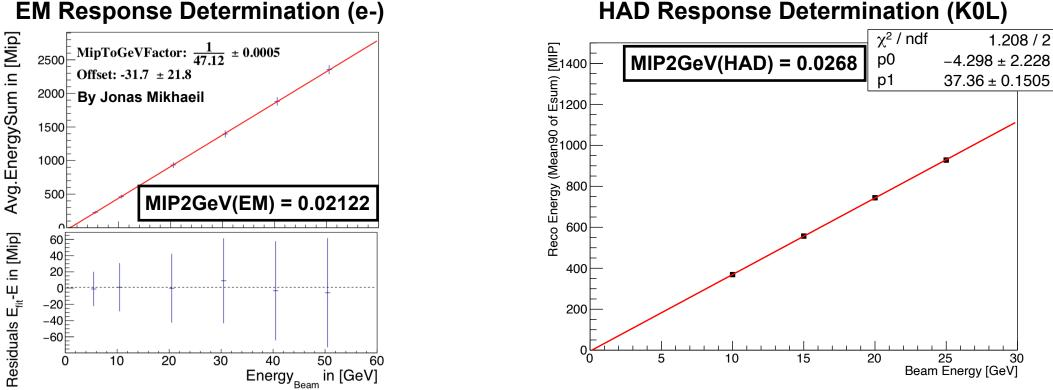


Solved: Non working Track-Cluster association for few events

MIP to GeV Conversion

Calibration to EM and HAD Scale

- PandoraPFA framework requires energy depositions in units of GeV
 - MIP to GeV calibration done on MC samples for EM and HAD energy scale
 - Extract slope of beam energy vs calorimeter MIP response scan

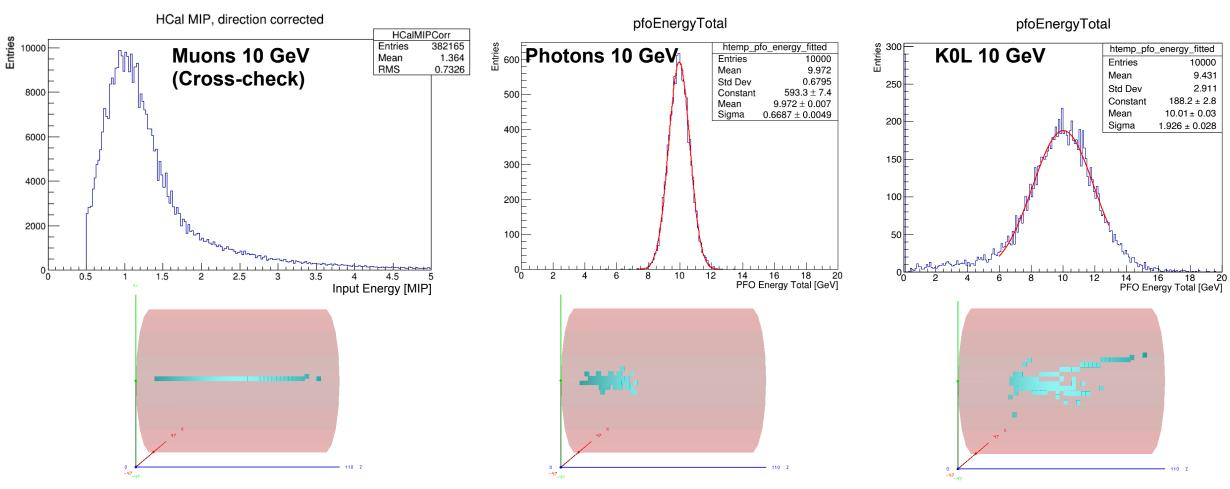


HAD Response Determination (K0L)

Pandora Energy Calibration

MC Muons, Photons, K0L

Note: Without tracks and ECAL everything classified as neutral hadrons at this step



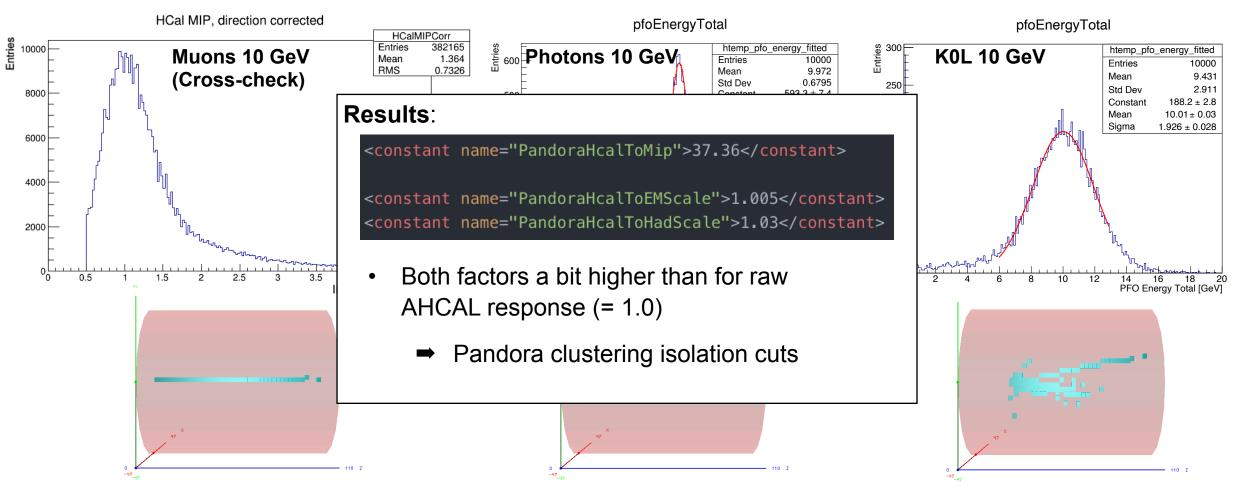
- **Muons**: AHCAL energy GeV -> MIP with negligible angle correction since straight TB tracks
- Photons and K0L's: Used to determine EM and HAD response, PFO energy tuned to peak at 10 GeV

DESY. | PandoraPFA Studies on AHCAL 2018 Data | Daniel Heuchel | CALICE Collaboration Meeting | 25th March 2021 |

Pandora Energy Calibration

MC Muons, Photons, K0L

Note: Without tracks and ECAL everything classified as neutral hadrons at this step



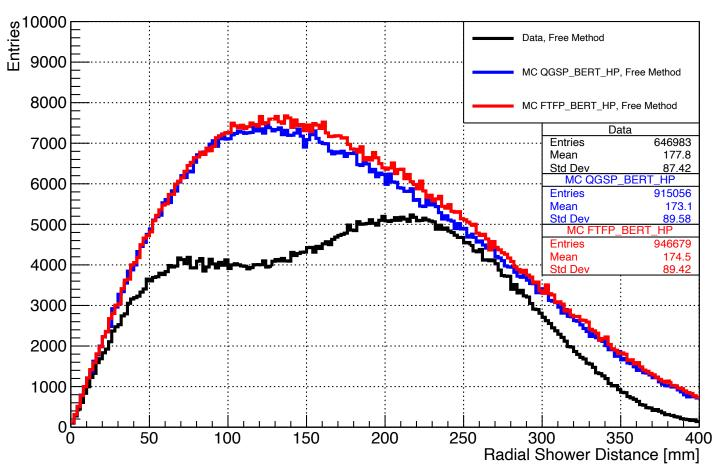
- **Muons**: AHCAL energy GeV -> MIP with negligible angle correction since straight TB tracks
- Photons and K0L's: Used to determine EM and HAD response, PFO energy tuned to peak at 10 GeV

DESY. | PandoraPFA Studies on AHCAL 2018 Data | Daniel Heuchel | CALICE Collaboration Meeting | 25th March 2021 |



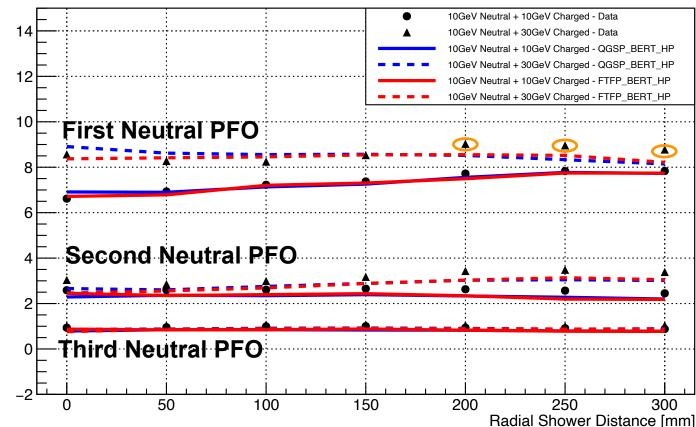
Radial Distance Distribution

Data & MC Samples



Radial Shower Distance

Mean Neutral PFO Energy - Events with 3 Neutral PFO's Mean Energy of Neutral PFO's

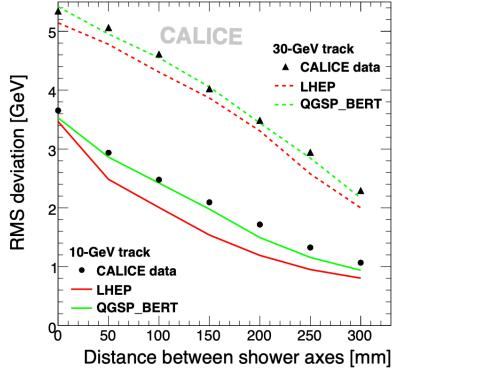


Mean PFO Energy Neutral 3 PFO

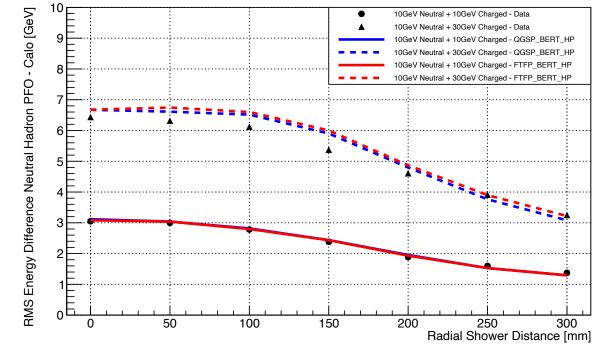
- Reasonable data to MC agreement within 5%
- Same trends as for 2 neutral PFO case for first and second PFO
- Third PFO with even smaller fraction of energy (10%) which is constant for all scenarios
- Careful: Total mean energy higher than 10 GeV, since biased selection of events with trend to confusion

PFO Energy - Calorimeter Energy Neutral Hadron - RMS

First CALICE PFA Paper vs. Latest Studies



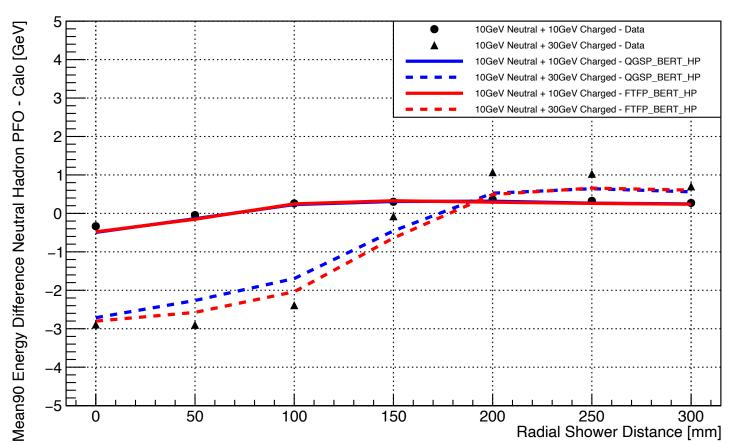
RMS Energy Reconstruction Difference Neutral Hadron



- Falling trend (slower) for growing distance to 10GeV and 30GeV charged hadrons
 - Vicinity of 10GeV charged hadron: Excellent data/MC agreement
 - Vicinity of 30GeV charged hadron: In general RMS larger, performance on data slightly better

PFO Energy - Calorimeter Energy Neutral Hadron - Mean90

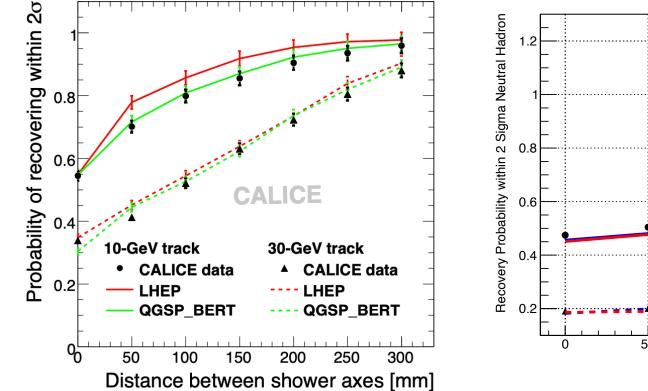
First CALICE PFA Paper vs. Latest Studies



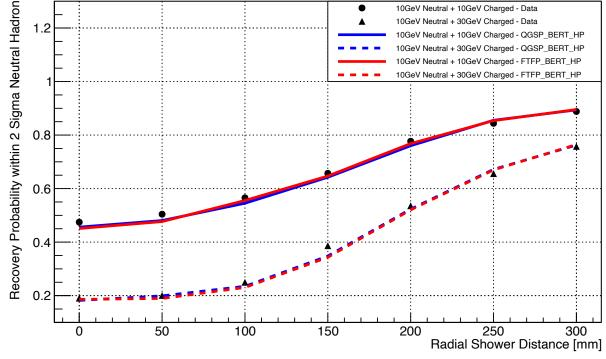
Mean90 Energy Reconstruction Difference Neutral Hadron

Neutral Hadron Recovery Probability 2sigma

First CALICE PFA Paper vs. Latest Studies



Recovery Probability within 2 Sigma Neutral Hadron



- Definition: Probability that PandoraPFA recovers neutral hadron energy within 2 sigma (sigma = width of neutral hadron input energy sum)
- Rising trend as for old studies up to 70-90%, but slower growing especially for 30GeV hadron close-by