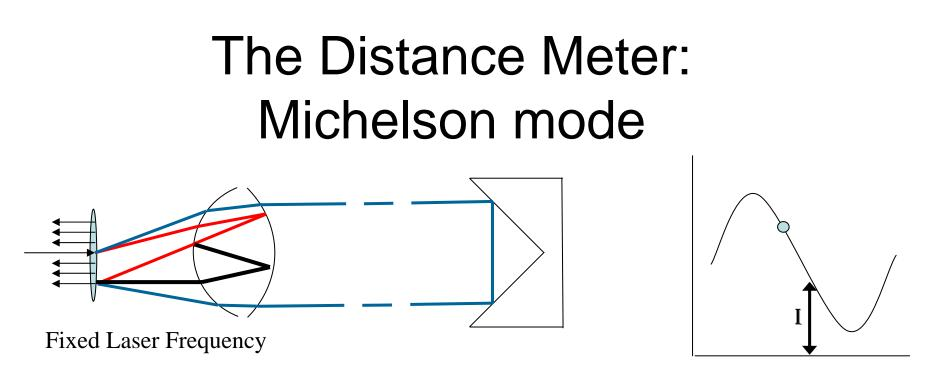
StaFF / MONALISA

David Urner Paul Coe Matthew Warden Armin Reichold Oxford University

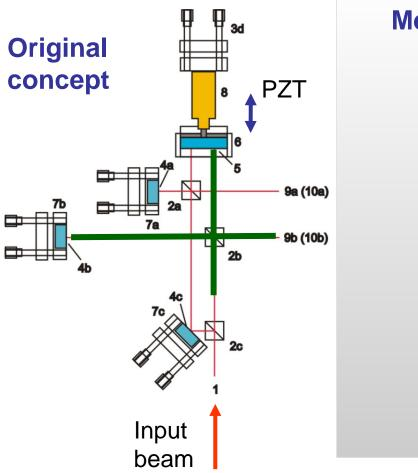


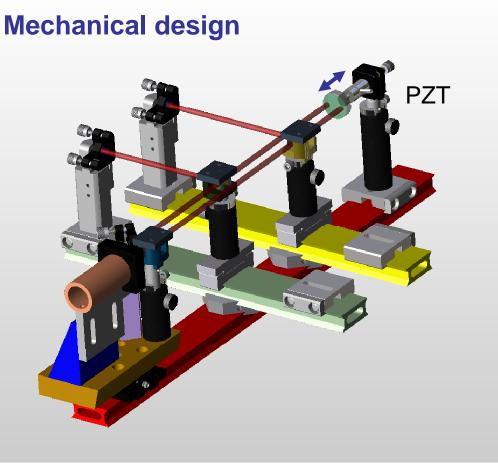
- Length motion leads to change in interference pattern
 - Measure intensity I.
- Double Reflections in lens lead to multiple interference patterns
 - Does not work!

STATUS: New Design

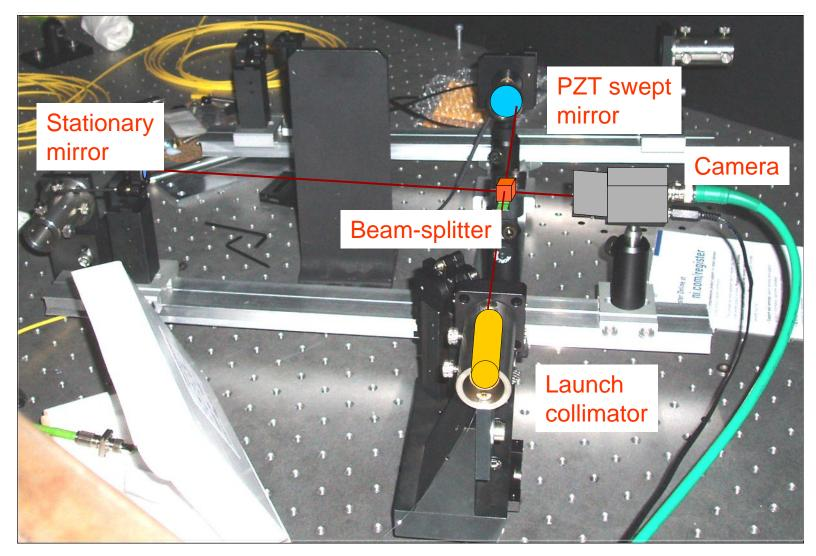
- More traditional Michelson setup leads to nice results.
- Integration of many interferometer into one node more difficult –
- A compact version is ready and shows promise.

Parallel Michelson






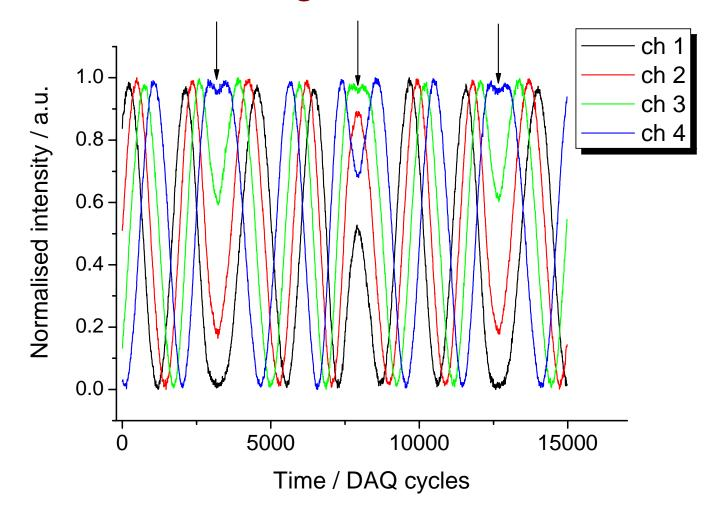
Michelson : realised in the lab



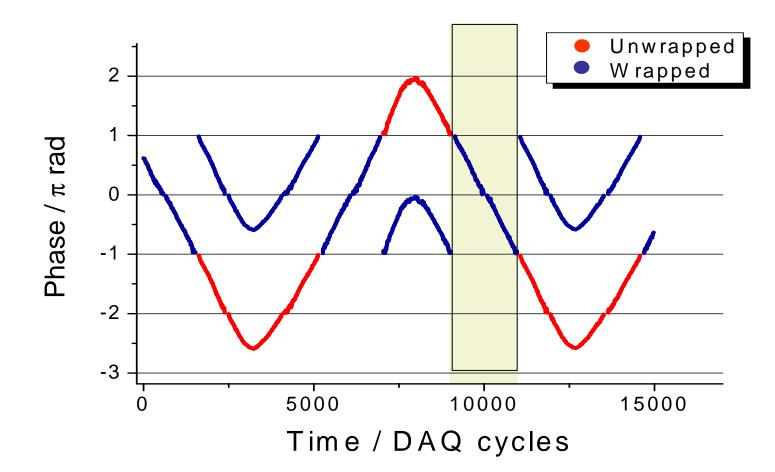
Michelson : Camera view of mirror sweeping



Replaced camera with MT connector used 4 nearest neighbour fibres to read out



Use modified Carré algorithm to extract 4 channel average wrapped phase



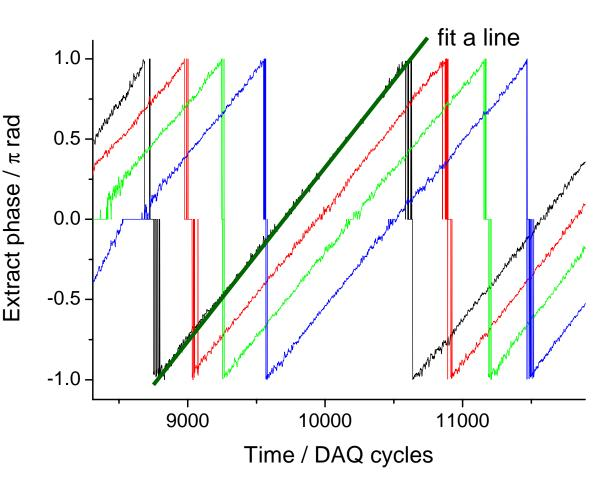
Use modified Carré algorithm to extract wrapped phase for each channel

Extract independently from each channel using 4 points separated equally in time


Here 320 cycles apart


Fit a line to each straight section around cycle 10 000 and extract residuals

1σ ~ 40 mrad equivalent 10 nm

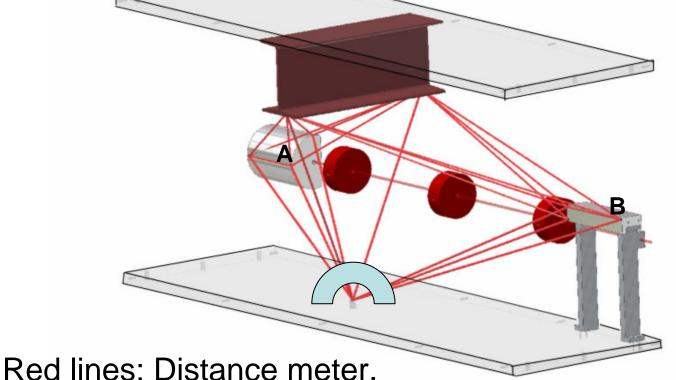


Parallel Michelson





A Straightness Monitor Made from Distance Meters Setup planned at ATF/KEK

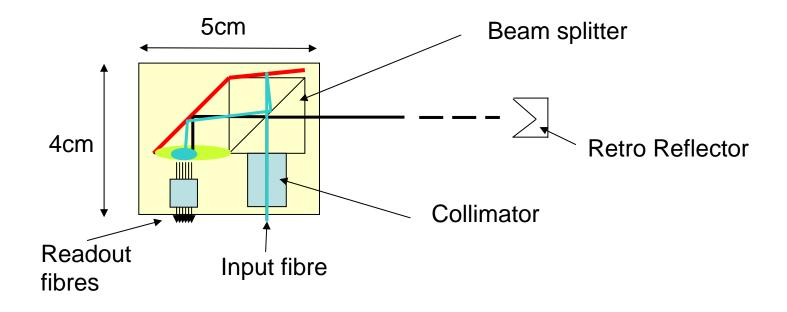


• Multilateration measure 6D coord. of A with respect to B.

STATUS: New Design

- More traditional Michelson setup leads to nice results.
- Integration of many interferometer into one node more difficult –
- A compact version is ready and shows promise.

Compact Interferometer head



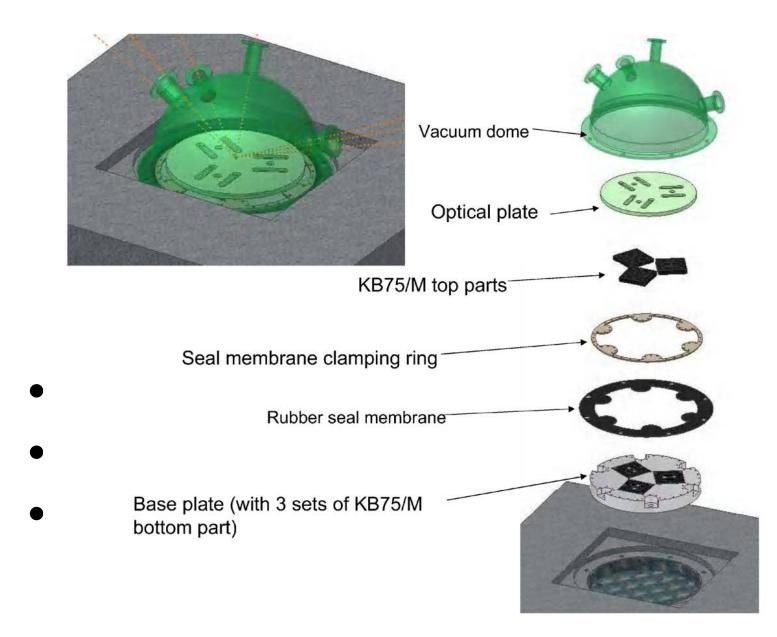
- Shown here using 2cm optics
- 1cm optics likely to work. According to Zemax simulation diffraction should not be a problem. (tests underway)
- Need to solve problem how to produce 0.2 degree angle for mirror on beam splitter cube

Status of Subsystems

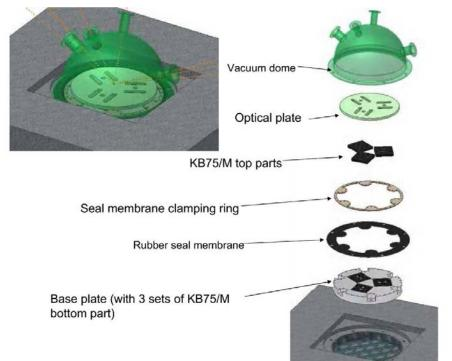
- Electronics ready for mass production (in use by LiCAS, DC mode integrated for us)
- Temperature measurement system ready for mass production (24 channels built and tested)
- Readout software:
 - ADC Readout needs adaptation from LiCAS
 - Binary storage format ready
- FSI data analysis code:
 - Simple version working and used
 - In collaboration with LiCAS group implementing advanced object oriented analysis framework.
- Michelson Mode analysis code:
 - M-Phys student project
- Evaluation of Laser to buy for ATF setup finished by end of January.
 - New laser available by end of February

Mass Production of Interferometer

- Full test of present system in air in next few weeks.
- Test vacuum system for laboratory:
 - Design ready to build vacuum test system
 - Available in February
 - Test present setup in vacuum
- Vacuum fibre feedthrough:
 - Commercial feedthrough too expensive:
 - Build own feedtroughs
 - Jig in production now
 - First workable feedthroughs by February to be used in test vacuum system
- Build Jig to place/glue components (beamsplitter and collimator) precisely onto base.
 - Build first model by March

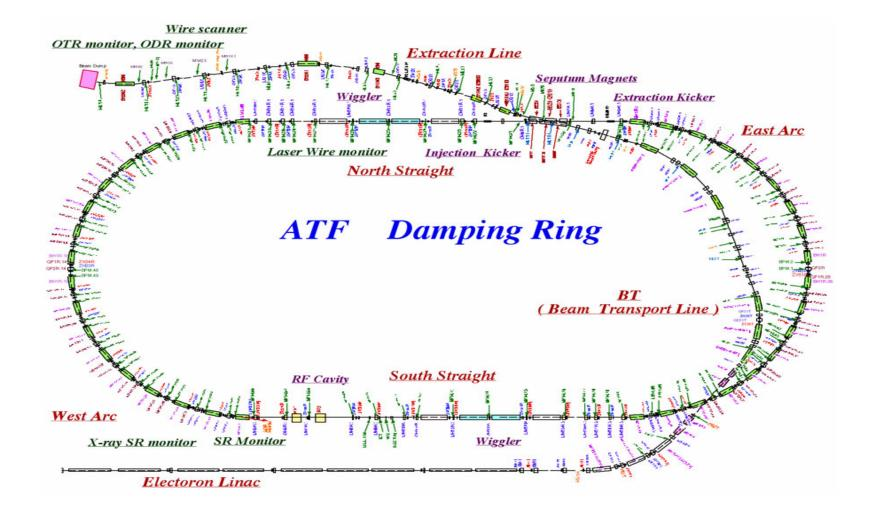


Vacuum system at ATF

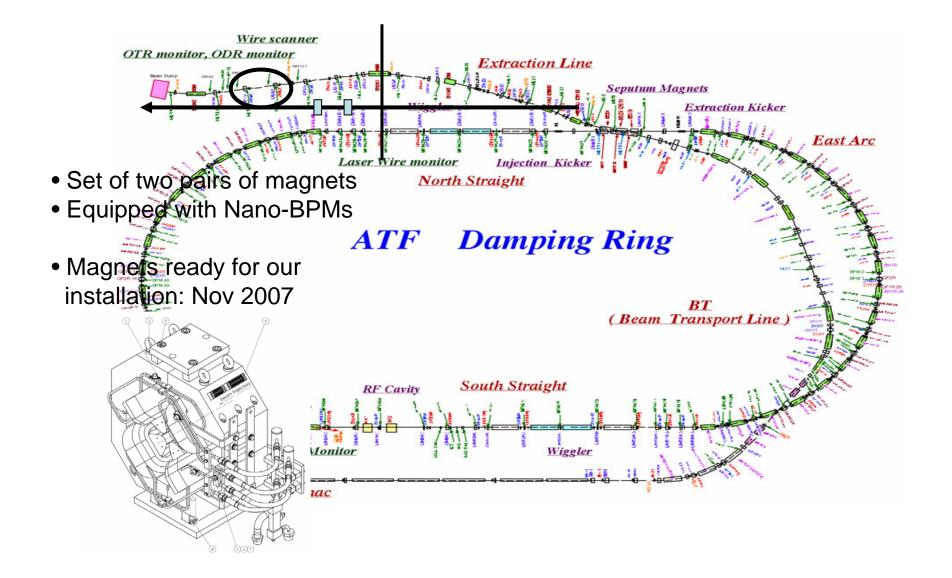


- Triangle Nodes Concept
 - Drawings ready for base plate
 - Construction of base plateby March
 - Construction of instrument platform and dome by May

Move to ATF2



Move to ATF2



Conclusions

- New interferometer design looks promising.
- Flexible binary format ready for use.
- Analysis software for FSI and Michelson in development.
- Move to ATF2:
 - Setup can be kept beyond Summer 2008.
 - Our setup does not interfere with ATF2 construction.
- Electronics and vacuum system on track to be ready by Nov.