EUDET JRA3 DAQ Status

Cambridge University
Imperial College London
University of Manchester
Royal Holloway, University of London
University College London

Matthew Warren, UCL

20 October 2006

Overview

- General DAQ goals
- Details of current design and status:
 - 1. Front-End interface to sub-detector (FE)
 - 2. Data-link (FE to Off-Detector Receiver)
 - 3. Off-Detector Receiver (ODR)
 - 4. Control data-link (Clock, Control to FE)
 - 5. Data Store
 - 6. Software
- Summary

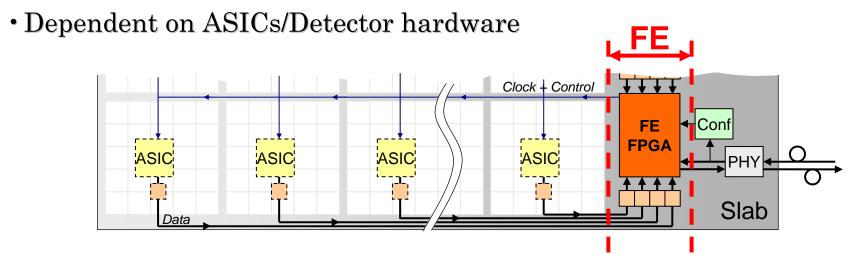


DAQ Goals

- Use commercial components where possible:
 - -Readout links use standard connectors and protocols
 - -PCs with PCI (-Express) cards
- Modular
 - -Generic readout board for all users
 - -Detector specific interfaces as plug-in modules
 - -Other 'bespoke' functionality in firmware
- Front end control attempts commercial hardware too
 - -Extract 'fast' signals from commercial signalling
- •DAQ software generic
- Failure protection (fail-over)
 - -PCs not reliable reroute signals on-the-fly

Front End Interface (FE)

- Interfaces directly with sub-detector ASICs
 - Collects data (and buffers) for transmission
 - Provides clock+control signals
- Formats data for specific data link protocol (S-Link, Ethernet, raw etc.)
- FPGA based
- Assume plug-in module at edge of detector



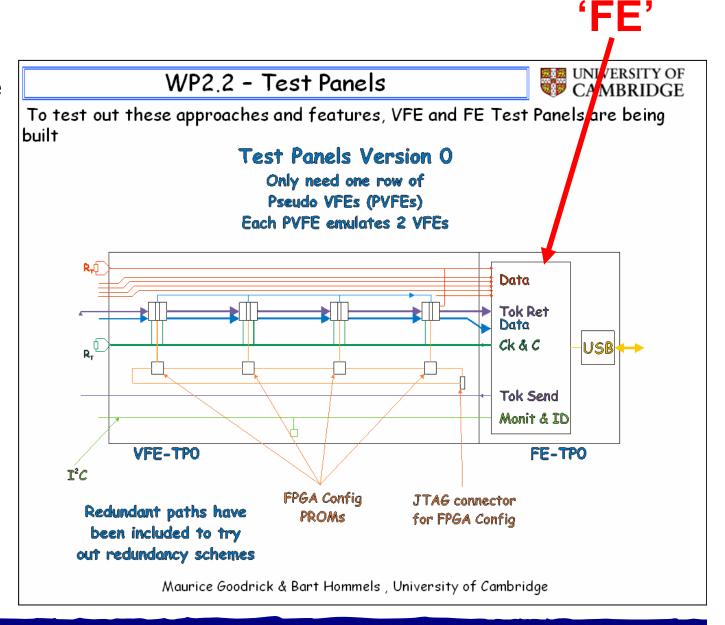
- BUT is the FE part of DAQ?
 - For ECAL, UK groups are active: e.g. Cambridge has test FE ...

FE with ECAL 'Test-Panel'

FPGAs emulate ASIC using same digital

'FE' reads out these 'chips'

part (VHDL)



FE with ECAL 'Test-Panel'

WP2.2 - PCB Status

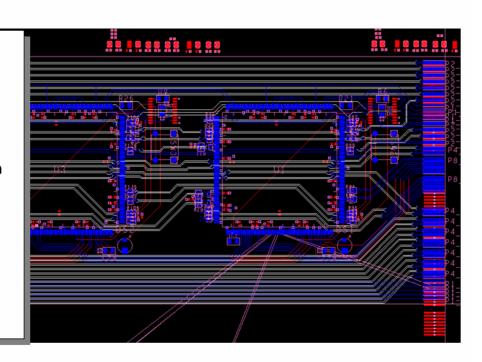


Features thin (64mum) layers and narrow (75mum) traces

Traces for various clock distrib'n schemes and/or readout architectures incorporated in design

Rows of 4 FPGAs/board

Every FPGA mimics 2 VFE chips



- Board schematics are 'finished'
- ▶PCB layout now completed

Maurice Goodrick & Bart Hommels , University of Cambridge

6

Data-link

- This is the physical link (regardless of protocol)
 - -Both ends
- Use commercial components and standards
 - -E.g. HSSDC2, SFP with Ethernet, S-Link etc.
- Can be copper or fibre
- Assume multi-Gigabit rates
- No-brainer (if it works at all) first time we see the data is when presented by a FIFO inside the FPGA

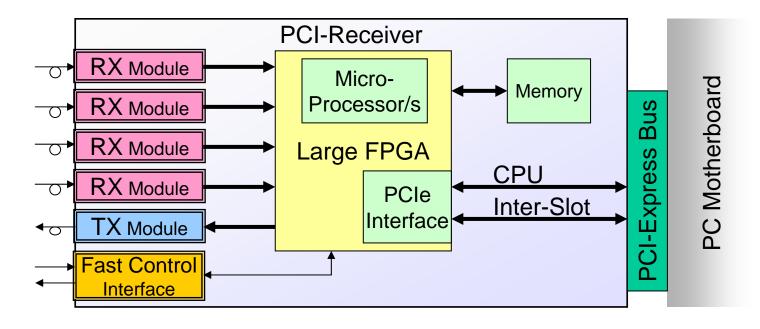




HSSDC2

Off-Detector Receiver (ODR)

- PC based, with PCI-Express cards
- Cards as generic as possible
 - Detector specific firmware
 - Interfaces to data-link via plug-in modules
- Can act as an FE good for testing FE firmware early
- Provides capability for fast-controls



ODR(2) - Hardware

Using development board that suits our needs well:

- "PLDA XpressFX" (www.plda.com)
- PCI-Express endpoint firmware 'core' included.
- Based on Xilinx Virtex 4 FX100 FPGA (huge + 2xCPU)
- Suitable for 'Module 0' DAQ
- 4x 2.5 Gbit interfaces (bi-dir)
- 4 more via plug-ins
- 128 MByte RAM
- •8 lane PCI-Express

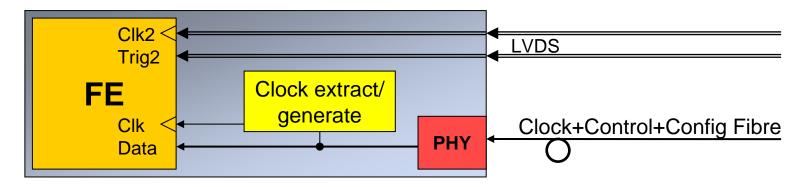


ODR(3) - Status

- Cambridge, Manchester, RHUL, UCL each have a PLDA board (late June).
- Each have a hardware development PC
- Basic Linux driver software working (SLC4)
- PCI-Express core working
 - Can read/write to the board (flash LEDs!)
- Ethernet interface is working
- Memory controller in progress
- Complete data transfer system by end of year.

Control-link (Clock and Control)

- Provides timing synchronisation and configuration for FE and ASICs
- Use data-link hardware:
 - -Attempt to recover clock and timing from link
 - -Good trigger/timing signals too?
- Fall-back: provide discrete interfaces
 - -Clock
 - -Trigger
 - -Power-pulsing



Datastore and Software

Keep it simple!

Raw data written to locally mounted/NFS disk If data volume increases – use generic firmware

algorithms to compress data (ZIP)

Could use LCIO if feasable ...

Status:

- Data storage software is under-development
 - Part of driver
- Full-scale DAQ:
 - -UK meeting in 2 weeks to discuss.
 - -Share load with other detectors?

Summary

- Front End: IN-PROGRESS
 - FE 'Test-Panel'
- Off-Detector Receiver: IN-PROGRESS
- Hardware in place
- Driver working
- Firmware under-development
- Control Link: LATER
 - Can use some ODR firmware.
 - Fall-back solution not difficult
- DAQ software: **TBA**

Prototype DAQ using ODR's as source and destination by the year end.